
Q1 2019 Analyst presentation







Disclaimer / Safe Harbor

This presentation has been prepared solely as a concise update of Company's quarterly results. By reading the presentation slides, you agree to be bound by the following limitations: (a) CRISIL Ltd. ("CRISIL" or "Company") cannot give assurance to the correctness of forward looking statements. These forward-looking information and statements can generally be identified by the fact that they do not relate only to historical or current facts. Forward-looking statements sometimes use terminology such as "targets", "believes", "expects", "aims", "assumes", "intends", "plans", "seeks", "will", "may", "anticipates", "would", "could", "continues", "estimate", "milestone" or other words of similar meaning and similar expressions or the negatives thereof; (b) By their nature, forward-looking information and statements involve known and unknown risks, uncertainties and other important factors that could cause the actual results, performance or achievements of the Company to differ materially from any future results, performance or achievements that may be expressed or implied by the forward-looking information and statements in this presentation. Should one or more of these risks or uncertainties materialize, or should any underlying assumptions prove to be incorrect, the Company's actual financial condition or results of operations could differ materially from that or those described herein as anticipated, believed, estimated or expected; c) Given the aforementioned uncertainties, prospective or present investors are cautioned not to place undue reliance on any of these forward-looking statements; d) No part of this presentation, nor the fact of its distribution, should form the basis of, or be relied on in connection with, any contract or commitment or investments decision whatsoever. Investor/prospective advisors must be sought on specific situation from well-informed legal, investment, tax, financial, and management professionals; e) This presentation and its contents are confidential and must not be distributed, published or reproduced. This presentation does not constitute a recommendation regarding the securities of the Company.



Executive Summary

CRISIL Overview

Business Environment

Financial Performance

Segment Performance



Executive summary

- Consolidated total income was ₹422.9 cr for the quarter ended March 31, 2019; profit after tax at ₹76.6 cr
 - Ratings business delivered strong growth supported by surge in corporate bond issuances and securitisation transactions
 - Coalition continued its growth momentum with strong performance across clients and products; Financial Research
 grew with the addition of buy-side clients and saw encouraging conversions for its SPARC platform. However, overall
 growth was impacted as the global risk analytics industry witnessed a decline in demand for select risk offerings
 - Advisory segment also grew driven by increasing demand for business intelligence and risk solutions
- CRISIL continued to provide thought leadership on topical matters. These include:
 - Roundtable in London on the topic of "Changing model risk management expectations in Europe"
 - White paper on Fundamental Review of the Trading Book (FRTB)
 - Released multiple thought leadership publications 'Global, national AAA ratings not comparable', Covering the
 pledge' and opinion pieces on current themes such as RBI norms, LNG prices, solar sector
- CRISIL Foundation released the CSR Yearbook, which included detailed analysis of CSR spends by corporate India



Executive Summary

CRISIL Overview

Business Environment

Financial Performance

Segment Performance



CRISIL, a leading global analytics company

#Agile to market needs

Unleashing #Innovation

Defining #Global best standards

Empowering decisionmaking with cutting-edge #Analytics

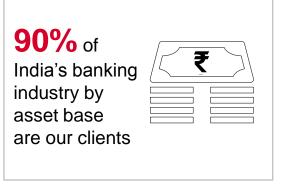

















Coverage of over

3,300 stocks

And 3,400

credits globally



Executive Summary

CRISIL Overview

Business Environment

Financial Performance

Segment Performance



Staying on the curve amid rising global risks



Indicator	FY2018	FY2019E	FY2020F
Real GDP (y-o-y %)	7.2	7.0	7.3
Investments (y-o-y %)	9.3	10.0	9.0
10 year G-sec yield (%, March)	7.6	7.5	7.5
Fiscal deficit (% of GDP)	3.5	3.4	3.4
Exchange rate (Re per \$, March average)	65.0	69.5	71.0
CPI Inflation (%)	3.6	3.4	4.5
Gross NPA (%)	11.6	11.0	-
Repo Rate (%)	6.00	6.25	Softening bias



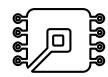
Indicator	CY2018	CY2019F
World GDP (y-o-y %)	3.6	3.3
United States of America (y-o-y %)	2.9	2.2
Eurozone (Euro Area-19) (y-o-y %)	1.8	1.1
China GDP (y-o-y %)	6.6	6.2
US Fed Rate (%, current)	2.5	Pause

Source: RBI, CSO, CRISIL, S&P Global Forecast (March 2019); World forecast are based on IMF World Economic Outlook (April 2019)



DOTO CEISII I to All rights research

Adapting swiftly to fast changing trends



AI / Machine Decisioning



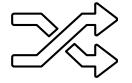
Cyber risk



Data



ESG



Fintechs



Geopolitical risks







Regulation



Executive Summary

CRISIL Overview

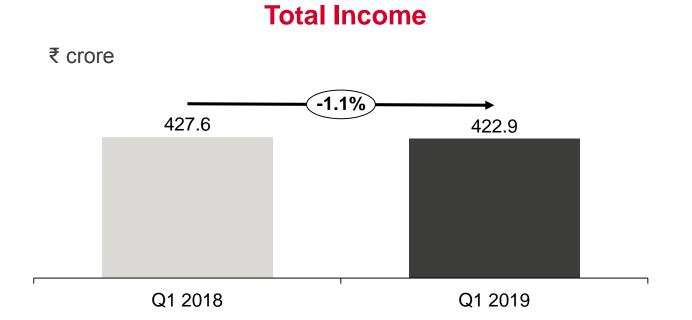
Business Environment

Financial Performance

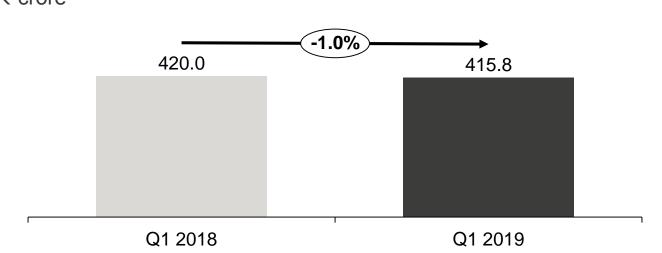
Segment Performance



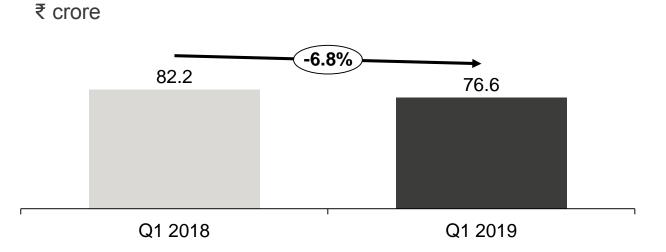
Q1 2019 Total income at ₹422.9 crore; PAT at ₹76.6 crore



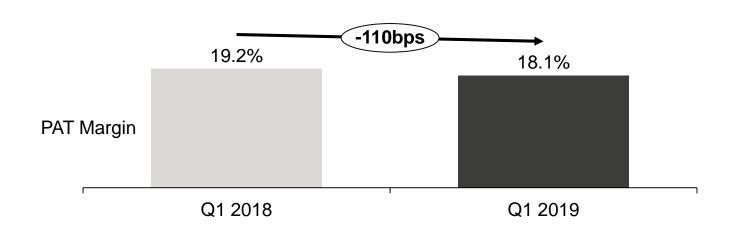




Profit After Tax



PAT Margin



Note: Numbers rounded off



Executive Summary

CRISIL Overview

Business Environment

Financial Performance

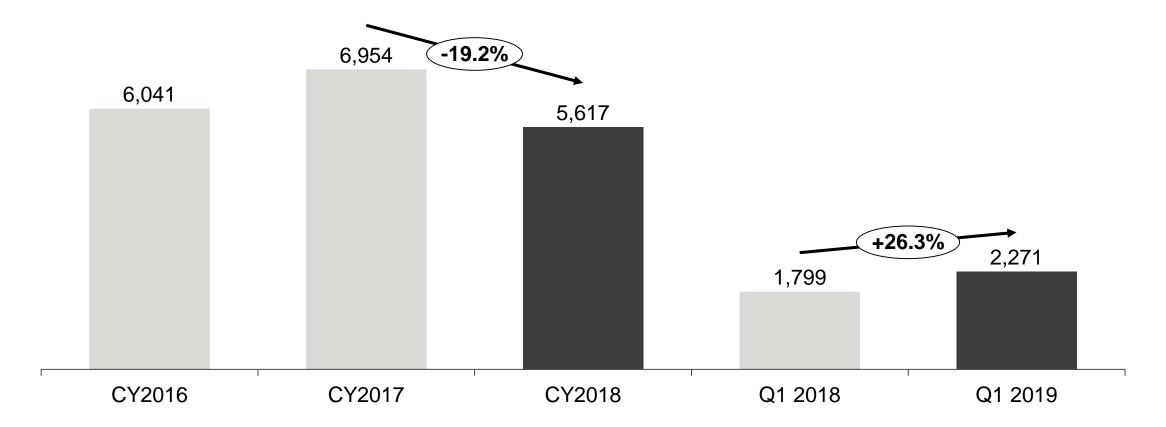
Segment Performance - Ratings



Corporate bond issuances buoyant in Q1 2019

Bond market (issued quantum)

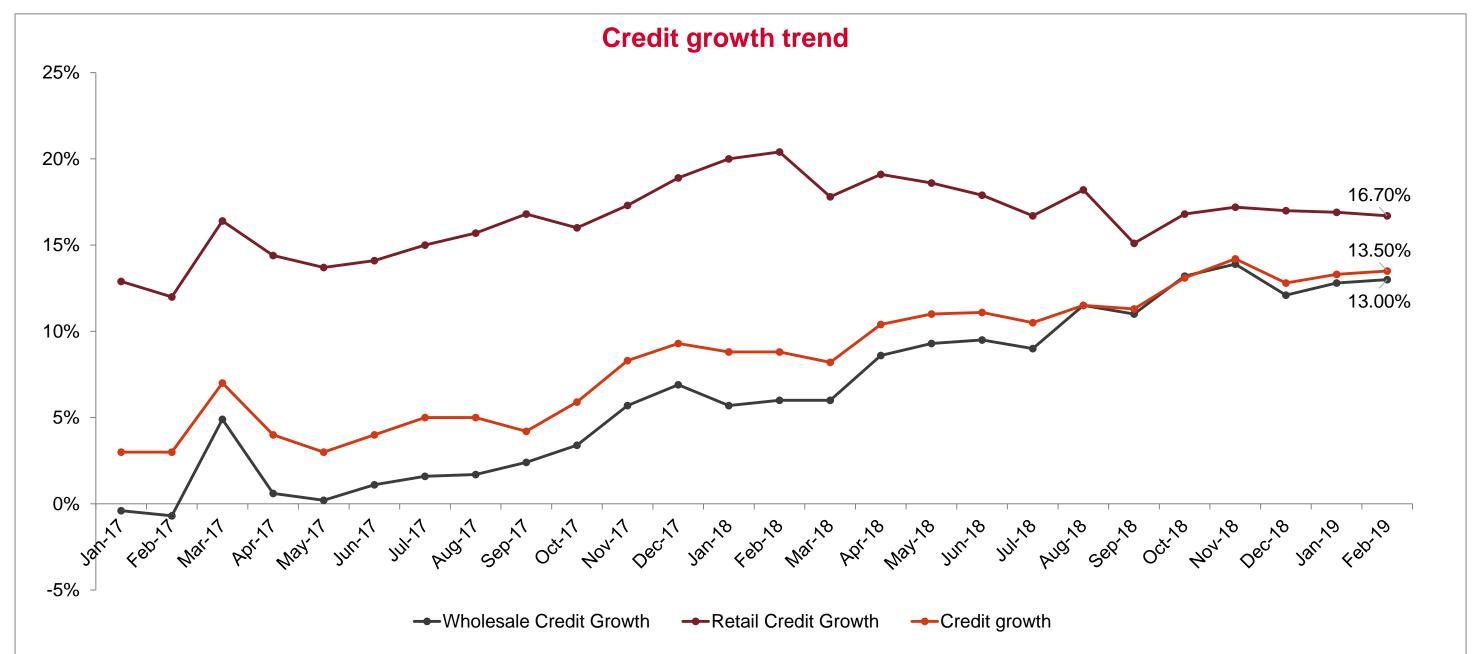




Source: RBI, SEBI, Ministry of Finance, Prime Database, CRISIL Research



Continued pickup in overall credit growth





Ratings: Q1 2019 highlights

Financials

Particulars (₹ cr)	Q1 2018	Q1 2019	Growth (%)
Income from Operations	115.0	129.6	12.7%
Segment Profit	38.3	47.5	24.2%
Margin	33.3%	36.7%	-

Business update

- Large and mid-corporate ratings grew 13.5% year-on-year while the overall Ratings segment grew by ~13% due to
 - Surge in corporate bond issuances
 - Strong pick-up in securitisation transactions; overall volumes in the market increased 81% year-on-year
- Institutional SME continued traction with addition of new clients and retention of existing clients

Franchise update

- Multiple high impact releases on topical matters:
 - Global, national AAA ratings not comparable'
 - 'Promoter pledge: High overall cover key to sailing choppy markets'
 - 'Banks need Rs 20 lakh crore fresh deposits to meet credit demand'
- Knowledge partner for SIDBI-ET INDIA MSE awards 2018

Note: Numbers rounded off



Executive Summary

CRISIL Overview

Business Environment

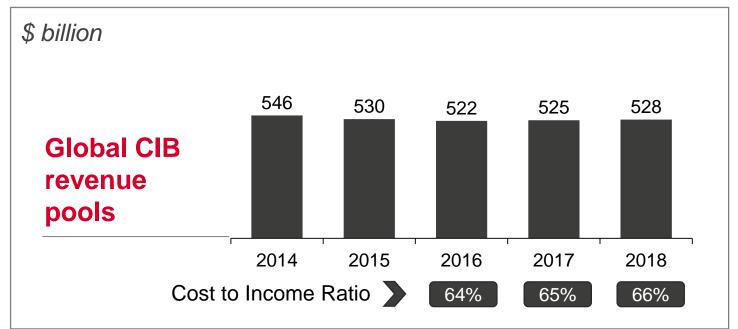
Financial Performance

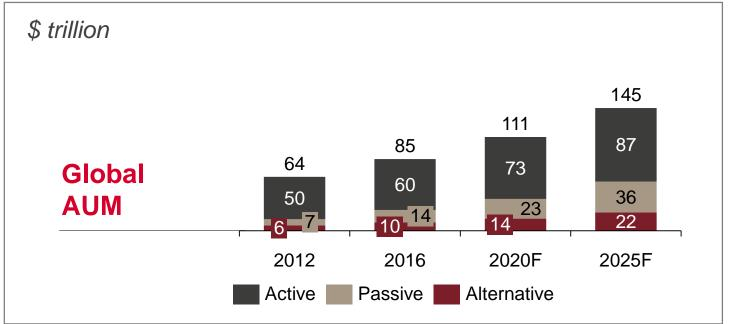
Segment Performance - Research

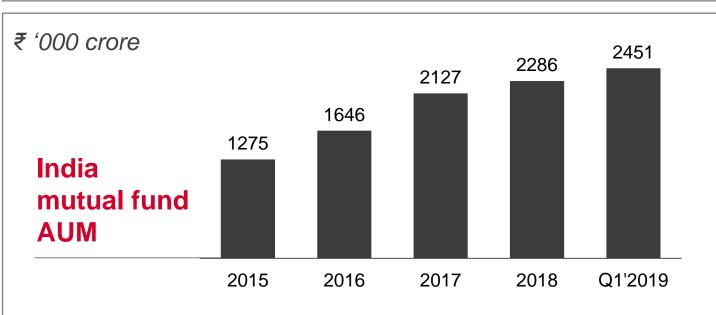


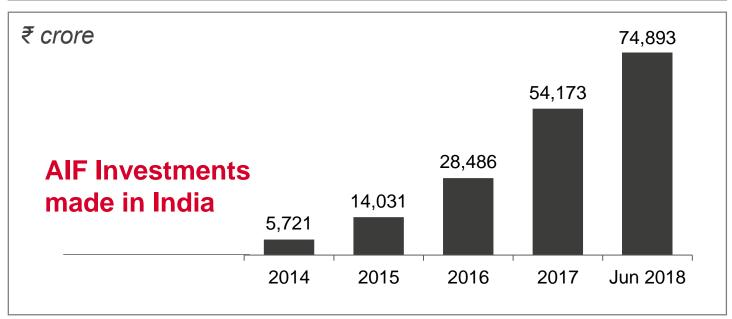
2010 CDISII | td | N | #2010 CD

Bottoming of global CIB revenue pools, increasing demand from existing and new investor segments









CIB: Corporate and Investment Banking
AUM: Assets Under Management
AIF: Alternate Investment Fund (Includes Category I, II and III investments made)
Source: SEBI, AMFI, CRISIL, Coalition, Industry Sources



19 CRISIL Ltd. All rights reserved.

Evolving regulatory paradigm globally

USA **Europe** Asia **CCAR** EBA/PRA BASEL III **DFAST Stress Testing IFRS** Key Regulations MiFID II BASEL III, IV **Tightening Maturing Nascent**

CCAR: Comprehensive Capital Analysis and Review

DFAST: Dodd-Frank Act Stress Tests EBA: European Banking Authority

PRA: Prudential Regulation Authority

IFRS: International Financial Reporting Standards MiFID: Markets in Financial Instruments Directive



Research: Q1 2019 highlights

Financials

Particulars (₹)	Q1 2018	Q1 2019	Growth (%)
Income from Operations	273.8	245.4	-10.4%
Segment Profit	84.9	63.1	-25.7%
Margin	31.0%	25.7%	

Note: Numbers rounded off

CECL: Current Expected Current Loss

PFRDA: Pension Fund Regulatory and Development Authority IOPS: International Organisation of Pension Supervisors

Business update

- CRISIL Coalition continued to deliver strong performance with healthy renewals and additions in competitor and client analytics offerings; Financial Research added buy-side clients and saw encouraging conversions for its SPARC platform
- However, overall growth was impacted due to the changing landscape for risk analytics
- India Research grew due to high renewal rates across Industry Research and Funds and Fixed income segments

Franchise update

- Knowledge partner for conference on "Creating sustainable pension systems in emerging markets", which was organized by PFRDA and IOPS
- Organized roundtable discussions on:
 - 'Changing Model Risk Management expectations in Europe and the UK', London, UK
 - 'CECL regulation', Columbus, Ohio



Executive Summary

CRISIL Overview

Business Environment

Financial Performance

Segment Performance - Advisory



Emerging needs for data analytics, risk and infrastructure offerings



Risk Solutions, Pragmatix

- Increasing demand for integrated solutions that embed into customers' workflow
- Emerging opportunities driven by regulatory changes, risk environment and technology advancement
- New-age data sources driving alternative approaches to analytics
- Scenario planning & stress testing capabilities
- Rising demand for productized services, although with unique client preferences



Infrastructure Advisory

- Focus on Infra development
 - Increasing spend across key sectors
- Changing role of multilaterals
- Shift from policy formulation to implementation
- New opportunities at the state and city levels in India



Advisory: Q1 2019 highlights

Financials

Particulars (₹)	Q1 2018	Q1 2019	Growth (%)
Income from Operations	31.2	40.8	30.9%
Segment Profit	3.4	4.1	20.7%
Margin	11.0%	10.1%	

Business update

- Growth in Advisory segment was driven by increasing demand for business intelligence and risk solutions
- Infrastructure Advisory business gained share in segments such as smart cities and airports as well as in select emerging markets

Franchise update

- Organized webinar on 'Demystifying Digital Lending'
- Knowledge partner for the FICCI India Roads & Highways Summit



Executive Summary

CRISIL Overview

Business Environment

Financial Performance

Segment Performance



Leading provider of independent opinion

Events







CRISIL Ratings hosted its Kolkata Chapter of 'CRISIL Ratings Conclave- A knowledge sharing initiative'

CRISIL Research associated as the knowledge partner for PFRDA's fifth International Pension conference

CRISIL Ratings participated in the 10th Enterprising India Investors' Conference', organized by IIFL

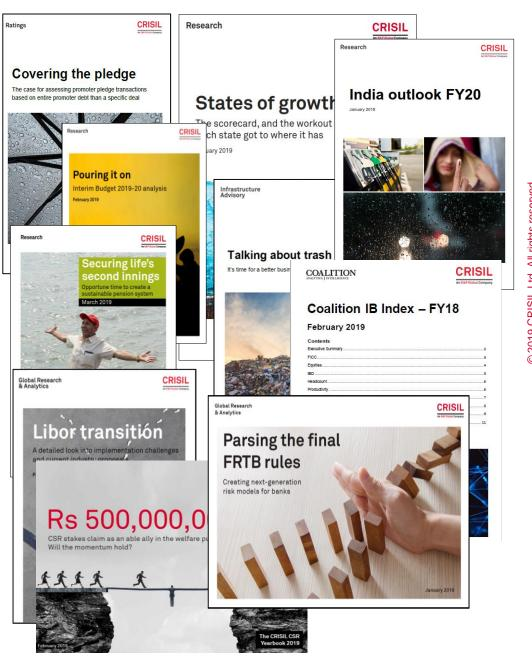


CRISIL GR&A hosted an industry discussion forum on Changing Model Risk Management expectations in Europe and the UK



CRISIL Infrastructure Advisory partnered with FICCI as a knowledge partner in the 'Roads and Highways Summit:'

Publications





About CRISIL

CRISIL is a leading, agile and innovative global analytics company driven by its mission of making markets function better.

It is India's foremost provider of ratings, data, research, analytics and solutions with a strong track record of growth, culture of innovation, and global footprint.

It has delivered independent opinions, actionable insights, and efficient solutions to over 100,000 customers through businesses that operate from India, the US, the UK, Argentina, Poland, China, Hong Kong and Singapore.

It is majority owned by S&P Global Inc, a leading provider of transparent and independent ratings, benchmarks, analytics and data to the capital and commodity markets worldwide.

CRISIL Privacy Notice

CRISIL respects your privacy. We use your contact information, such as your name, address, and email id, to fulfil your request and service your account and to provide you with additional information from CRISIL and other parts of S&P Global Inc. and its subsidiaries (collectively, the "Company) you may find of interest. For further information, or to let us know your preferences with respect to receiving marketing materials, please visit www.crisil.com/privacy. You can view the Company's Customer Privacy at https://www.spglobal.com/privacy

Last updated: May 2018

For further information contact: investors @crisil.com

