
2018 Analyst presentation



Feb 2019



Disclaimer / Safe Harbor

This presentation has been prepared solely as a concise update of Company's quarterly results. By reading the presentation slides, you agree to be bound by the following limitations: (a) CRISIL Ltd. ("CRISIL" or "Company") cannot give assurance to the correctness of forward looking statements. These forward-looking information and statements can generally be identified by the fact that they do not relate only to historical or current facts. Forward-looking statements sometimes use terminology such as "targets", "believes", "expects", "aims", "assumes", "intends", "plans", "seeks", "will", "may", "anticipates", "would", "could", "continues", "estimate", "milestone" or other words of similar meaning and similar expressions or the negatives thereof; (b) By their nature, forward-looking information and statements involve known and unknown risks, uncertainties and other important factors that could cause the actual results, performance or achievements of the Company to differ materially from any future results, performance or achievements that may be expressed or implied by the forward-looking information and statements in this presentation. Should one or more of these risks or uncertainties materialize, or should any underlying assumptions prove to be incorrect, the Company's actual financial condition or results of operations could differ materially from that or those described herein as anticipated, believed, estimated or expected; c) Given the aforementioned uncertainties, prospective or present investors are cautioned not to place undue reliance on any of these forward-looking statements; d) No part of this presentation, nor the fact of its distribution, should form the basis of, or be relied on in connection with, any contract or commitment or investments decision whatsoever. Investor/prospective advisors must be sought on specific situation from well-informed legal, investment, tax, financial, and management professionals; e) This presentation and its contents are confidential and must not be distributed, published or reproduced. This presentation does not constitute a recommendation regarding the securities of the Company.`



Executive Summary

CRISIL Overview

Business Environment

Financial Performance

Segment Performance

Thought Leadership

Corporate Social Responsibility



Executive summary

- Consolidated total income up 11.5% year-on-year in the fourth quarter; profit after tax up 19.0% year-on-year.
 For fiscal 2018, consolidated total income up 8.8% year-on-year; profit after tax up 19.3% year-on-year
 - Ratings delivered a strong growth with improved market share due to our differentiated positioning,
 pointed focus on analytical quality and strong client engagement
 - Within Research, CRISIL Coalition led the growth supported by increasing client demand for sharper insights and analytics; India Research continued to grow, driven by new client additions, including for the Quantix platform
 - Advisory segment growth was led by Pragmatix, which was acquired in early 2018
- Focus on operational efficiencies and favorable forex helped improve margins
- We continued to strengthen our thought leadership by hosting marquee events such as the Bond Market Seminar, India Outlook, NBFC Seminar and the Infrastructure Conclave in India. Globally, we participated in many seminars on topical themes such as credit risk, analytics, AML and machine learning
- CRISIL Foundation also continued to propel Mein Pragati, our flagship program, and efforts towards environment conservation



Executive Summary

CRISIL Overview

Business Environment

Financial Performance

Segment Performance

Thought Leadership

Corporate Social Responsibility



CRISIL, a leading global analytics company

#Agile to market needs

Unleashing #Innovation

Defining #Global best standards

Empowering decisionmaking with cutting-edge #Analytics





















Executive Summary

CRISIL Overview

Business Environment

Financial Performance

Segment Performance

Thought Leadership

Corporate Social Responsibility



Staying on the curve amid rising global risks



Indicator	FY2018	FY2019E	FY2020F
Real GDP (y-o-y %)	7.2	7.2	7.3
Investments (y-o-y %)	7.6	12.2	13.0
10 year G-sec yield (%, March)	7.6	7.7	7.5
Fiscal deficit (% of GDP)	3.5	3.4	3.4
Exchange rate (Re per \$, March average)	65.0	71.0	72.0
CPI Inflation (%)	3.6	3.7	4.5
Gross NPA (%)	11.6	11.0	-
Repo Rate (%)	6.00	6.25	Softening bias



Indicator	CY2018	CY2019F
World GDP (y-o-y %)	3.8	3.6
United States of America (y-o-y %)	2.9	2.3
Eurozone (Euro Area-19) (y-o-y %)	1.9	1.6
China GDP (y-o-y %)	6.5	6.2
US Fed Rate (%, current)	2.5	Uncertain



Adapting swiftly to fast changing trends



Al / Machine Decisioning



Cyber risk



Data



ESG



Fintechs



Geopolitical risks





Passive Investing



Regulation



Executive Summary

CRISIL Overview

Business Environment

Financial Performance

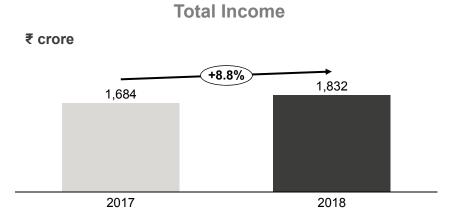
Segment Performance

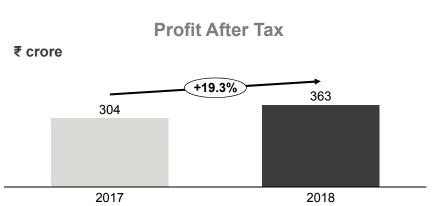
Thought Leadership

Corporate Social Responsibility

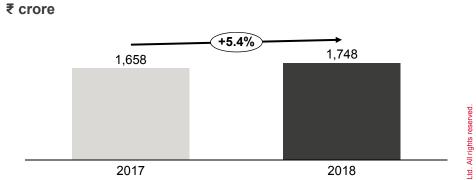


2018 Total income grew by 8.8%; PAT by 19.3%

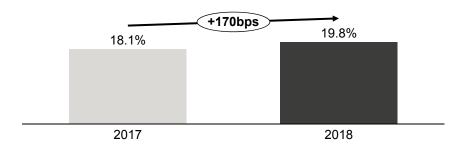




Total Income from Operations

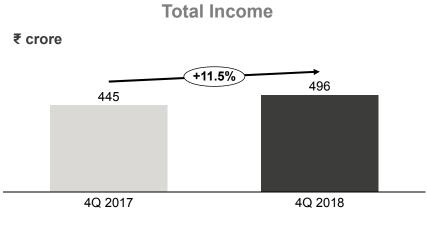


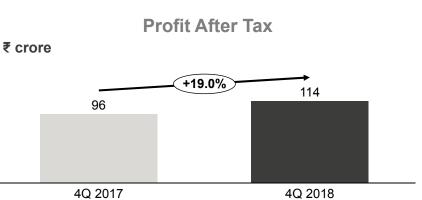
PAT Margin



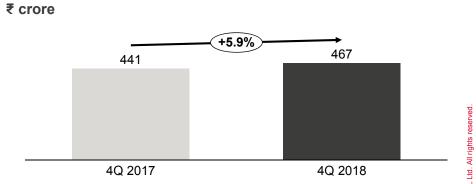
CRISIL
An S&P Stebul Company

4Q 2018 Total income grew by 11.5%; PAT by 19.0%

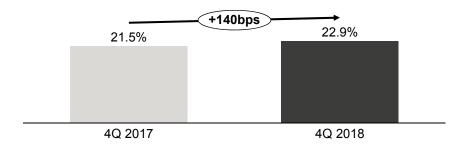




Total Income from Operations



PAT Margin



CRISIL
An S&P Slebul Company

Executive Summary

CRISIL Overview

Business Environment

Financial Performance

Segment Performance - Ratings

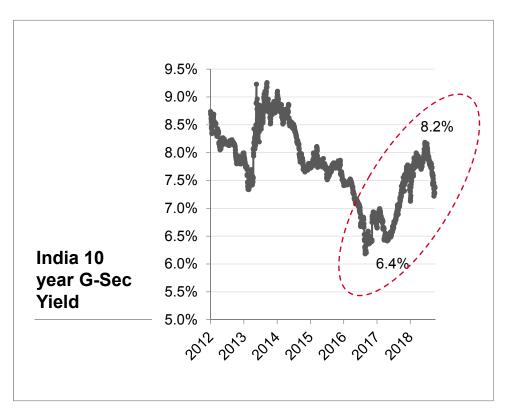
Thought Leadership

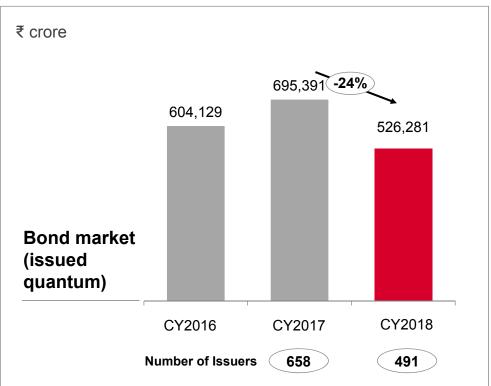
Corporate Social Responsibility



© 2019 CRISIL Ltd. All rights reserved.

Decline in corporate bond issuances following firming up of interest rates

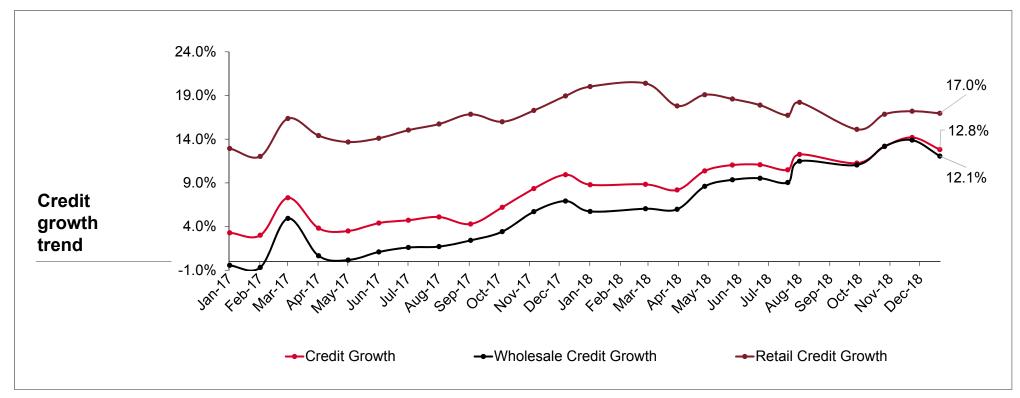




Source: RBI, SEBI, Ministry of Finance, Prime Database, CRISIL Research



Pickup in overall credit growth



Source: RBI, CRISIL



Our differentiated analytical rigor

One-year investment grade default rates FY14-18

	AAA^ category	AA category	A category	BBB category
CRISIL	0.00%	0.07%	0.11%	0.61%
OCRA1	0.00%	0.00%	0.19%	1.17%
OCRA2	0.00%	0.10%	0.31%	1.57%
OCRA3	0.00%	0.00%	1.11%	2.40%
OCRA4	0.00%	0.35%	0.46%	0.96%

If the default rate for a particular rating is low, it means that an instrument with that rating has a low probability of default and offers high safety, which provides comfort to investors

Source: OCRA websites as per the mandatory SEBI disclosures



[^] Default rates do not include the impact of the recent downgrade of a 'AAA' rated NBFC

Ratings: 4Q and 2018 highlights

Financials

Particulars (₹ cr)	4Q 2017	4Q 2018	Growth (%)
Income from Operations	125.7	141.1	12.2%
Segment Profit	43.3	56.2	29.9%
Margin	34.4%	39.9%	

Particulars (₹ cr)	2017	2018	Growth (%)
Income from Operations	480.3	507.3	5.6%
Segment Profit	151.2	184.2	21.8%
Margin	31.5%	36.3%	

Note: Numbers rounded off

TOT: Toll-operate-transfer

Business update

- Despite the decline in bond issuances, Ratings grew on back acquiring new large and mid-corporate clients, uptick in securitization transactions and robust traction in the stressed asset space
- Our strong rigor on analytical and surveillance quality and consistent client engagement enabled sharper differentiation
- Focus on productivity coupled with strong growth in the high margin large corporate segment resulted in better margins

Growing suite of new products and analytics

- Assigned rating to India's first TOT road project
- Assigned a credit opinion to capital protection available to AIF unitholders
- · CCAS, CRISIL Credit Assessment Score
- CriSidEx, India's first sentiment index for micro and small enterprises (MSEs)



Executive Summary

CRISIL Overview

Business Environment

Financial Performance

Segment Performance - Research

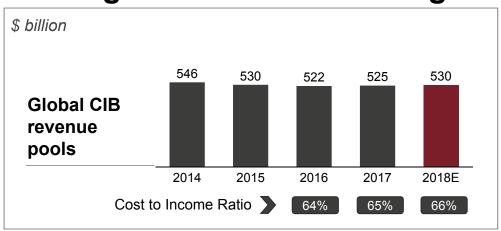
Thought Leadership

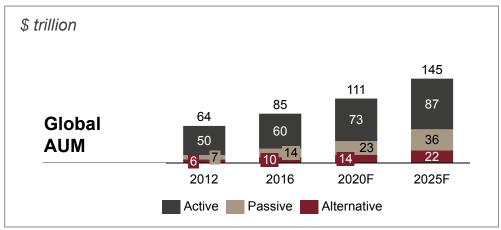
Corporate Social Responsibility

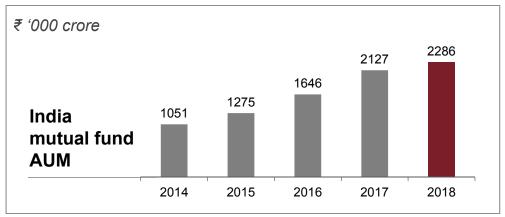


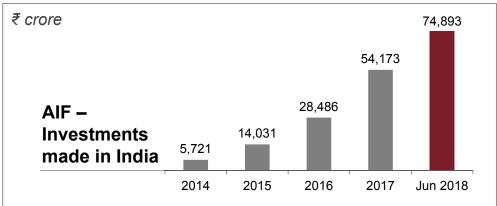
2019 CBISII 1 td All rights reserved

Bottoming of global CIB revenue pools, increasing demand from existing and new investor segments





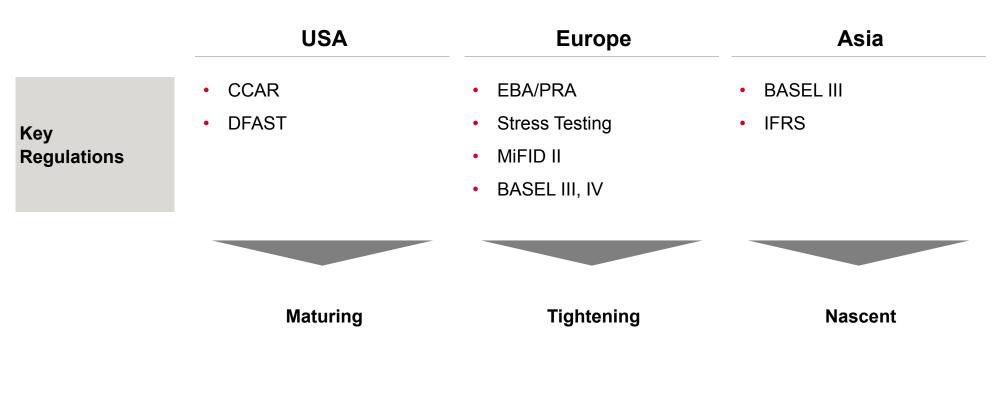




CIB: Corporate and Investment Banking
AUM: Assets Under Management
AIF: Alternate Investment Fund (Includes Category I, II and III investments made)
Source: SEBI, AMFI, Coalition, Industry Sources



Evolving regulatory paradigm globally



CCAR: Comprehensive Capital Analysis and Review

DFAST: Dodd-Frank Act Stress Tests EBA: European Banking Authority

PRA: Prudential Regulation Authority IFRS: International Financial Reporting Standards

MiFID: Markets in Financial Instruments Directive



Research: 4Q and 2018 highlights

Financials

Particulars (₹)	4Q 2017	4Q 2018	Growth (%)
Income from Operations	287.0	289.4	0.9%
Segment Profit	89.8	78.2	-12.9%
Margin	31.3%	27.0%	

Particulars (₹)	2017	2018	Growth (%)
Income from Operations	1080.4	1106.0	2.4%
Segment Profit	308.5	326.4	5.8%
Margin	28.6%	29.5%	

Note: Numbers rounded off

CECL: Current Expected Credit Loss

Business update

- CRISIL Coalition delivered strong growth with high demand for new analytics and increasing contribution from regional banks
- India Research witnessed good traction for data, research and analytics with addition of new clients and growth in customized research and Quantix
- The growth was moderated due to the impact of maturing US regulations on regulatory and risk services
- Continued investments for developing new products and solutions

Growing suite of new products and analytics

- SMART (Simple, Modular, Analytics & Research Toolkit)
- SPARC (Shared Platform for Assessing Risk of Counterparties)
- CECL modeling platform
- Quantix
- 35+ new debt and five new hybrid indices
- E-Learning solutions



Executive Summary

CRISIL Overview

Business Environment

Financial Performance

Segment Performance - Advisory

Thought Leadership

Corporate Social Responsibility



Emerging needs for data analytics, risk and infrastructure offerings



Risk Solutions, Pragmatix

- Increasing demand for integrated solutions that embed into customers' workflow
- Emerging opportunities driven by regulatory changes, risk environment and technology advancement
- New-age data sources driving alternative approaches to analytics
- Scenario planning & stress testing capabilities
- Rising demand for productized services, although with unique client preferences



Infrastructure Advisory

- Focus on Infra development
- Increasing spend across key sectors
- Changing role of multilaterals
- Shift from policy formulation to implementation
- New opportunities at the state and city levels in India



Advisory: 4Q and 2018 highlights

Financials

Particulars (₹)	4Q 2017	4Q 2018	Growth (%)
Income from Operations	28.2	36.5	29.5%
Segment Profit	4.8	-11.4^	nm
Margin	17.1%	nm	

Particulars (₹)	2017	2018	Growth (%)
Income from Operations	97.8	135.2	38.2%
Segment Profit	9.2	-8.1^	nm
Margin	9.4%	nm	

[^] Impacted by additional provision for receivables

Note: Numbers rounded off; 4Q 2018 and full year 2018 financials include Pragmatix nm: not meaningful

Business update

- Strong growth led by Pragmatix, a data analytics company acquired in early 2018 that delivers cutting edge solutions in the 'data to intelligence' life cycle to BFSI; it broadened our solutions across business intelligence, analytics and risk management offerings
- Increased contribution from international markets with new client additions in the US and middle-east
- Segment profit was affected due to additional provision for receivables in the infrastructure advisory business

Growing suite of new products and analytics

- Published 'CRISIL InfraInvex' the country's first investability index
- Built new scoring models and business solutions in the areas of pricing, working capital and digital



Executive Summary

CRISIL Overview

Business Environment

Financial Performance

Segment Performance

Thought Leadership

Corporate Social Responsibility

Key Risks



Leading provider of independent opinion

Events



Launch of CriSidEx, - India's first MSE sentiment index



CRISIL Infrastructure Advisory hosted its 2nd edition of CRISIL India Infrastructure Conclave



CRISIL Research participated as knowledge partner in 'AMFI Mutual Fund Summit 2018'



CRISIL GR&A discussion forum on "Monitoring credit risk and research portfolios as the credit cycle changes" at New York



CRISIL hosted its 5th edition of "Annual Bond Market Seminar"



CRISIL Ratings hosted the seminar on NBFCs: Evolving landscape and key imperatives



CRISIL participated at the 4th PFRDA Pension conference



PRMIA-CRISIL UMR Breakfast Roundtable, New York


AMFI: Association of Mutual Funds in India NBFC: Non Banking Financial Company

PFRDA: Pension Fund Regulatory and Development Authority

UMR: Uncleared Margin Rules



Publications





Executive Summary

CRISIL Overview

Business Environment

Financial Performance

Segment Performance

Thought Leadership

Corporate Social Responsibility



Corporate Social Responsibility: Core to CRISIL

Mein Pragati

Empowering socially and economically disadvantaged sections of society by strengthening their financial capabilities



Collaborating with the RBI and nationalized banks to improve financial inclusion and literacy

CRISIL RE



Enabling environment conservation, financial literacy and inclusive education in cities

- Empowered 1,60,000+ women under "Mein Pragati"
- Launched 'GramShakti' Creating Grassroots level cadre of financial health workers



Executive Summary

CRISIL Overview

Business Environment

Financial Performance

Segment Performance

Thought Leadership

Corporate Social Responsibility



Key risks

- Cyber risk
- Uncertain regulatory environment
- Reputation risk
- Disruptive technology
- Adverse currency movement
- Intense price competition



Q&A



About CRISIL

CRISIL is a leading, agile and innovative global analytics company driven by its mission of making markets function better.

It is India's foremost provider of ratings, data, research, analytics and solutions with a strong track record of growth, culture of innovation, and global footprint.

It has delivered independent opinions, actionable insights, and efficient solutions to over 100,000 customers through businesses that operate from India, the US, the UK, Argentina, Poland, China, Hong Kong and Singapore.

It is majority owned by S&P Global Inc, a leading provider of transparent and independent ratings, benchmarks, analytics and data to the capital and commodity markets worldwide.

CRISIL Privacy Notice

CRISIL respects your privacy. We use your contact information, such as your name, address, and email id, to fulfil your request and service your account and to provide you with additional information from CRISIL and other parts of S&P Global Inc. and its subsidiaries (collectively, the "Company) you may find of interest. For further information, or to let us know your preferences with respect to receiving marketing materials, please visit www.crisil.com/privacy. You can view the Company's Customer Privacy at https://www.spglobal.com/privacy

Last updated: May 2018

For further information contact: investors@crisil.com

