2021 21 | 14 All rights 12520 C

2020 Analyst presentation



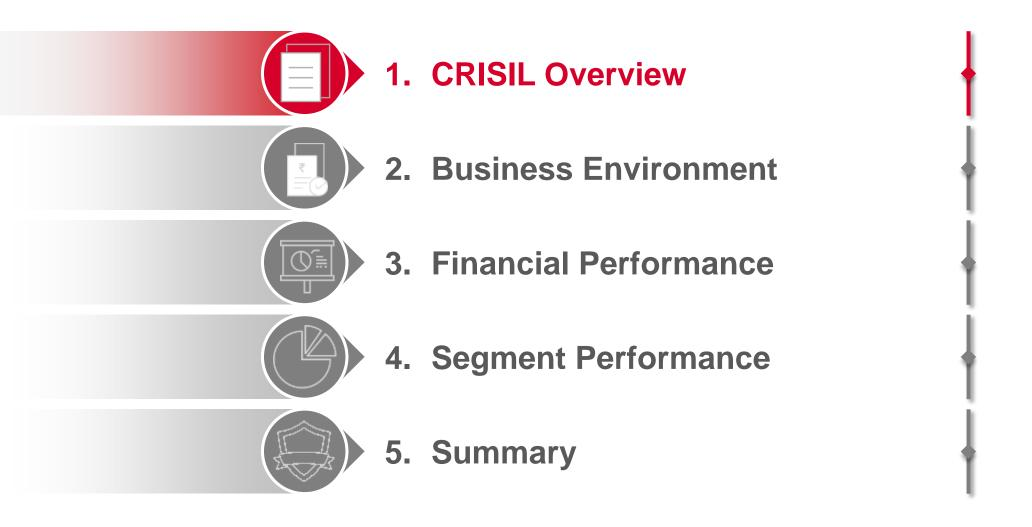
February 2021



Disclaimer / Safe Harbor

This presentation has been prepared solely as a concise update of Company's quarterly and/or annual results. By reading the presentation slides, you agree to be bound by the following limitations: (a) CRISIL Ltd. ("CRISIL" or "Company") cannot give assurance to the correctness of forward looking statements. These forward-looking information and statements can generally be identified by the fact that they do not relate only to historical or current facts. Forward-looking statements sometimes use terminology such as "targets", "believes", "expects", "aims", "assumes", "intends", "plans", "seeks", "will", "may", "anticipates", "would", "could", "continues", "estimate", "milestone" or other words of similar meaning and similar expressions or the negatives thereof; (b) By their nature, forward-looking information and statements involve known and unknown risks, uncertainties and other important factors that could cause the actual results, performance or achievements of the Company to differ materially from any future results, performance or achievements that may be expressed or implied by the forward-looking information and statements in this presentation. Should one or more of these risks or uncertainties materialize, or should any underlying assumptions prove to be incorrect, the Company's actual financial condition or results of operations could differ materially from that or those described herein as anticipated, believed, estimated or expected; c) Given the aforementioned uncertainties, prospective or present investors are cautioned not to place undue reliance on any of these forward-looking statements; d) No part of this presentation, nor the fact of its distribution, should form the basis of, or be relied on in connection with, any contract or commitment or investments decision whatsoever. Investor/prospective advisors must be sought on specific situation from well-informed legal, investment, tax, financial, and management professionals; e) This presentation and its contents are confidential and must not be distributed, published or reproduced. This presentation does not constitute a recommendation regarding the securities of the Company.`







CRISIL is a leading global analytics company driven by its mission of making markets function better





Benchmarking Insights





Risk Solutions



Market Insights & Analytics

Empowering decisionmaking with cutting-edge **#Analytics**

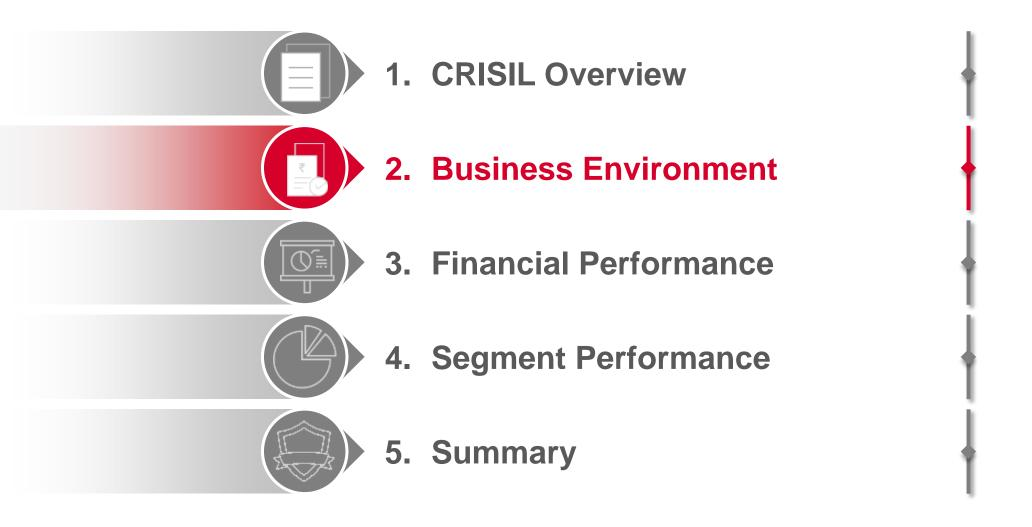
#Global footprint

#Innovation to drive growth

#Agile

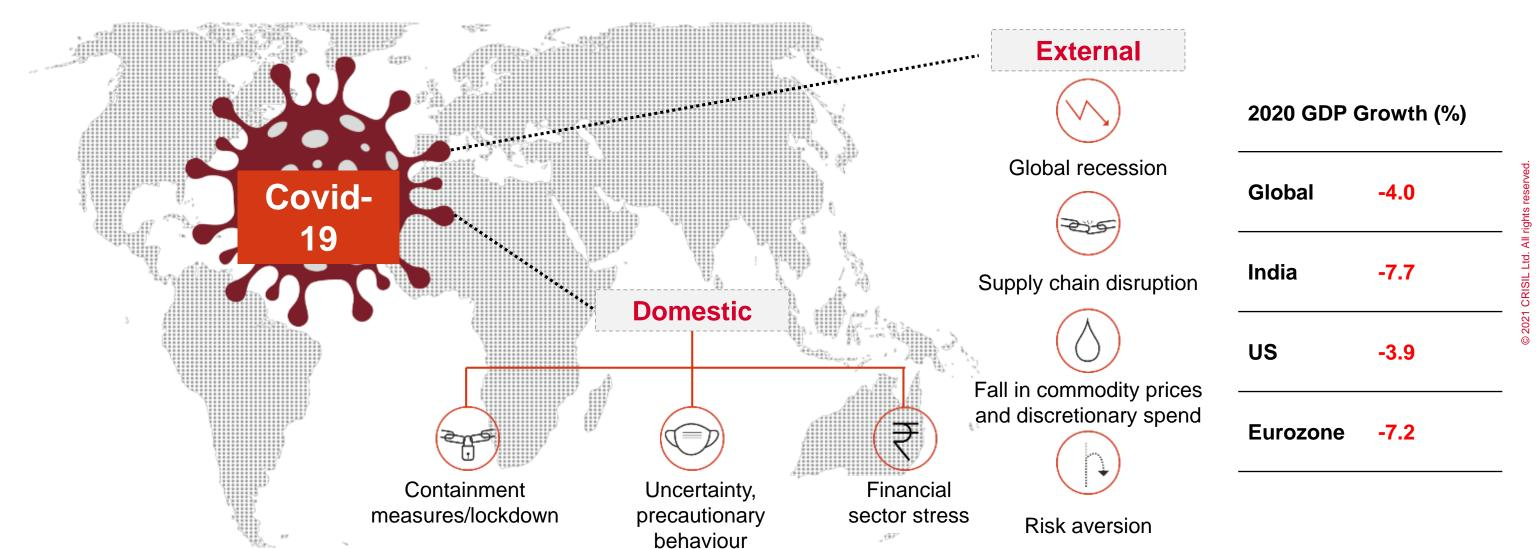
to market needs





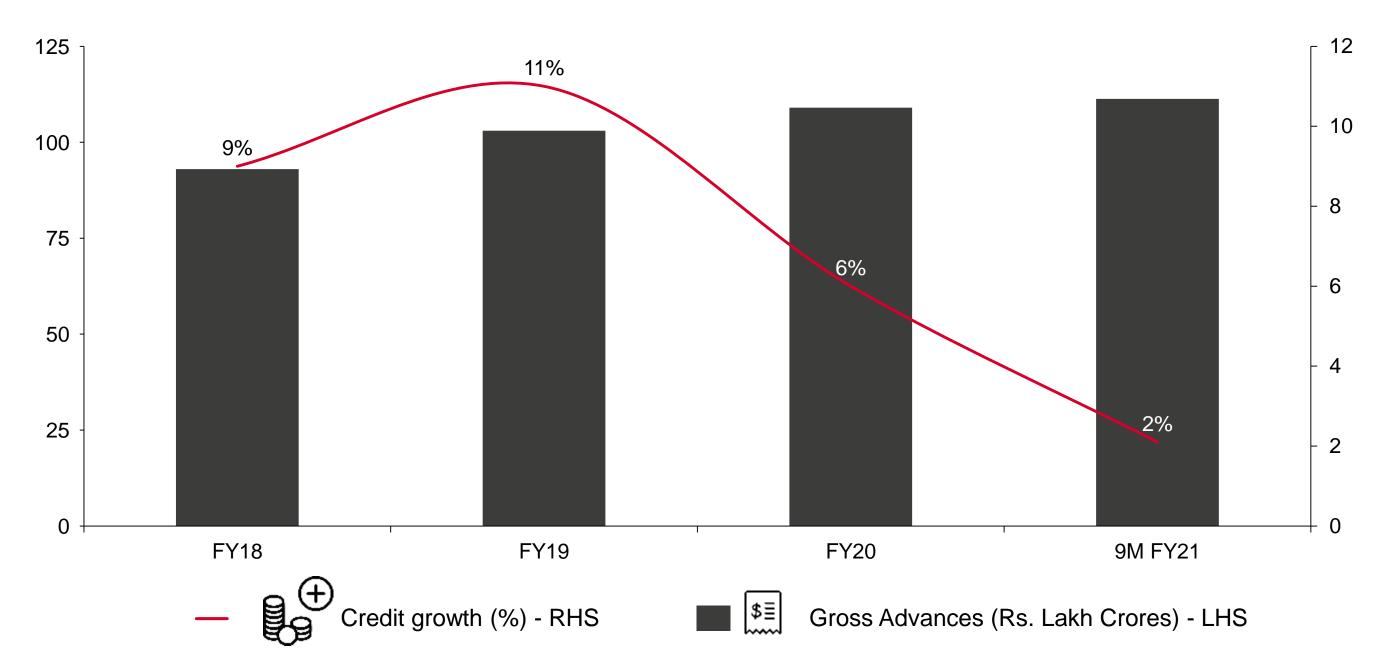


How Covid-19 struck an economic blow





Bank credit growth to fall to a multi-year low this fiscal



Source: RBI, CRISIL



Proactive response to the pandemic ensured business continuity



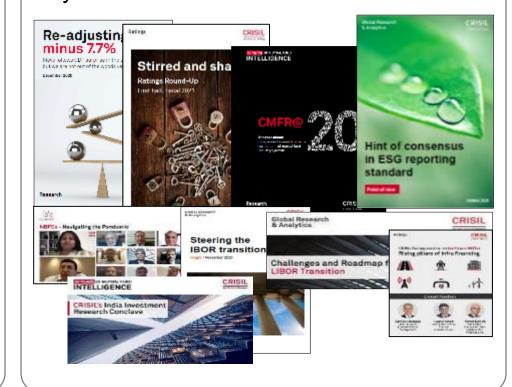
- Mandatory WFH for most of 2020
- Launched 'CRISIL Care' for doctor consultations, hospitalisation
- Continued employee support through medical expert sessions and wellness sessions
- Digital learning courses/ webinars on pertinent themes



- 99%+ workforce remotely connected
- Virtual support for hardware, software and query resolution
- Continuous assessment of info sec measures
- Full continuity of business as the pandemic unfolded
- Periodic assessment of WFH status for all locations



 High impact research papers, analysis, webinars and thought papers on emerging trends released throughout the year





2020 Highlights

- 1 Stood resilient and relevant amidst externalities to deliver revenue growth of 14.4% and PAT growth of 3.1%*
- 2 Continued to win new clients and mandates across markets
- 3 Acquired Greenwich Associates GREENWICH
- 4 Completed SEBI-mandated segregation of ratings business
- 5 Continued focus on innovation
 - India's first AIF benchmarks
 - High frequency district dashboards
 - Scenario Expansion Manager (SEM) platform for stress-testing



- Great Place to WorkTM Certified
- Compliance 10/10 award for most ethical business group
- Jamnalal Bajaj Awards for fair business practices
- 100 Best companies for women
- IWEI Top employers 2020







^{*} Financials include Greenwich Associates

Greenwich Associates

Greenwich accelerates our strategy to be the leading player in the global benchmarking analytics across financial services

Business strengths

- Nearly five decades of proven track record in benchmarking analytics
- Most trusted brand for sourcing and aggregating high value performance data in financial services
- Complements our existing Coalition CIB benchmarking products & expands offerings to commercial banking, asset & wealth managers
- Augments our expertise by addition of 'Voice of Customer' surveys, proprietary data assets, and capabilities to source and aggregate high value performance data

Customer & market presence





200,000+ Buy-side contacts



35 of the world's top 50 commercial banks are clients



19 of the world's top 20 investment banks are clients



41 of the world's top 50 asset managers are clients



A 'TRUSTED' voice



On point and thought provoking impact pieces














Our SMEs shaping digital discussions

Podcasts



Discussion papers



Knowledge partnerships



Digital webinars









CSR initiatives continue to drive tangible and sustainable impact





Financial capability building in Assam, Rajasthan, Haryana and Maharashtra

- Over 2.2 lakh beneficiaries trained for financial literacy
- Provided financial inclusion services through 860+ Sakhis in over 1,300+ villages
- RBI's CFL pilot extended till Nov. 2021 in Maharashtra, Haryana and Rajasthan
- Received the Jury Commendation Certificate under the category Women Empowerment for FICCI CSR Awards 2020



CRISIL Foundation



Serving needs of the society arising from the pandemic

- CRISIL Foundation served over 500,000 meals to migrant workers and labourers in Mumbai
- Extended treatment support through contribution for oxygen cylinders and PPE kits across several locations

Promoting environment conservation and larger social consciousness

- Planted 42,000+ trees in five cities, taking the total number of tree plantations to 70,000+ since 2015
- Despite COVID-19 pandemic, sustained the larger social consciousness of employees and kept them engaged through virtual interactions with prominent social change leaders.



Key business trends that will shape the medium term



Economic revival



Buoyant capital markets



Financial and credit stress



AI/ML adoption



Accelerated digital transformation



Emphasis on social and sustainable practices



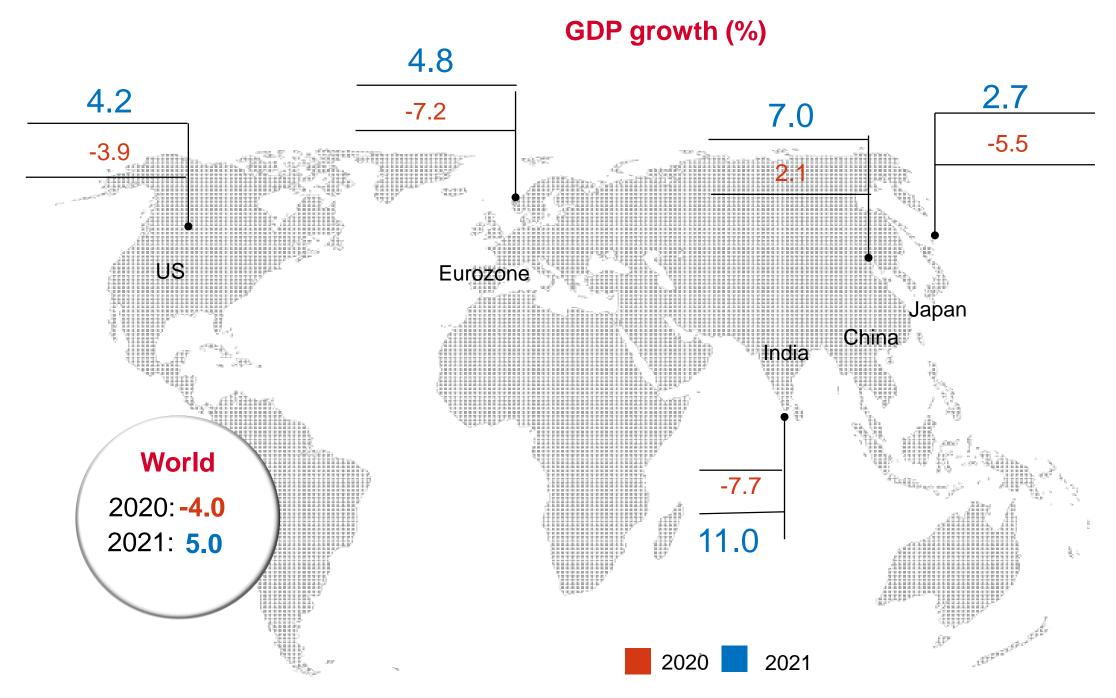
Increasing focus on nonfinancial risk



Remote working and distributed model

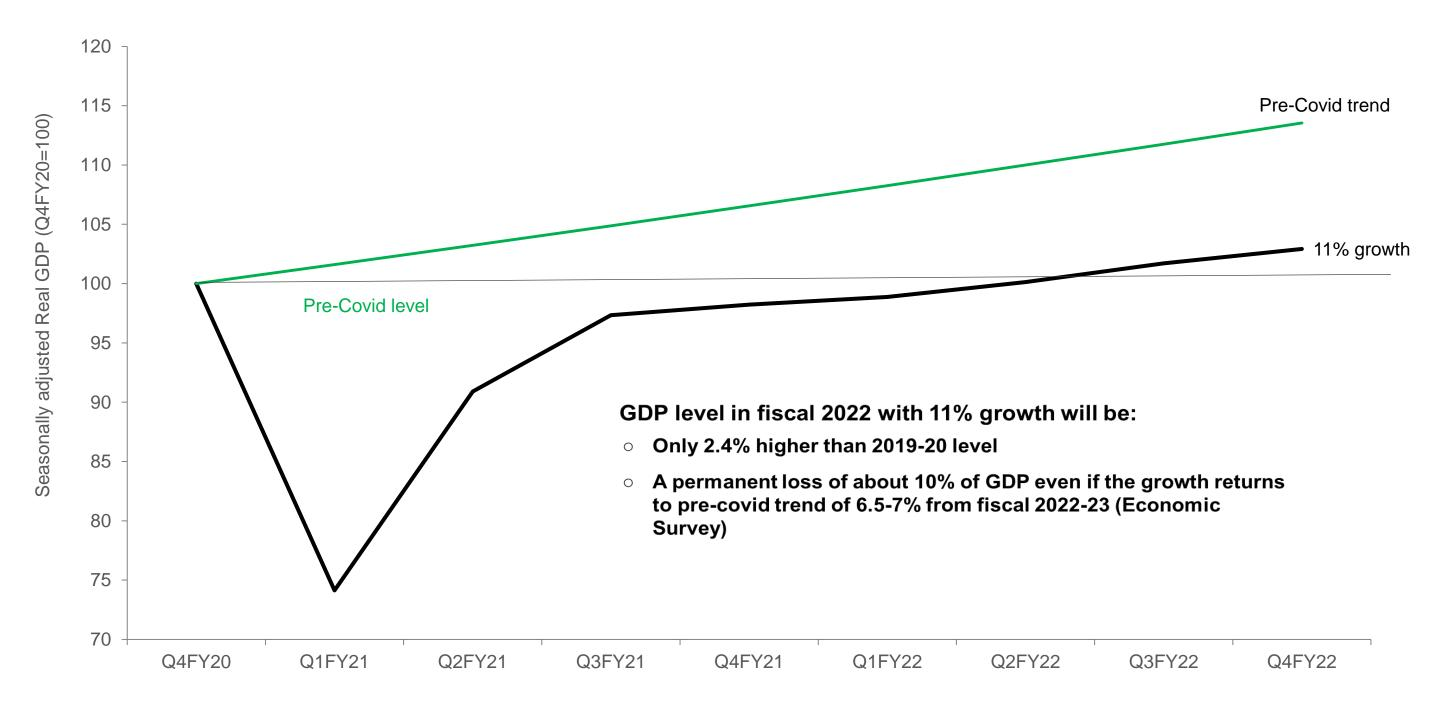


Global economy: Moving towards a brighter 2021





Indian economy to catch-up to pre-Covid level by Q2FY22

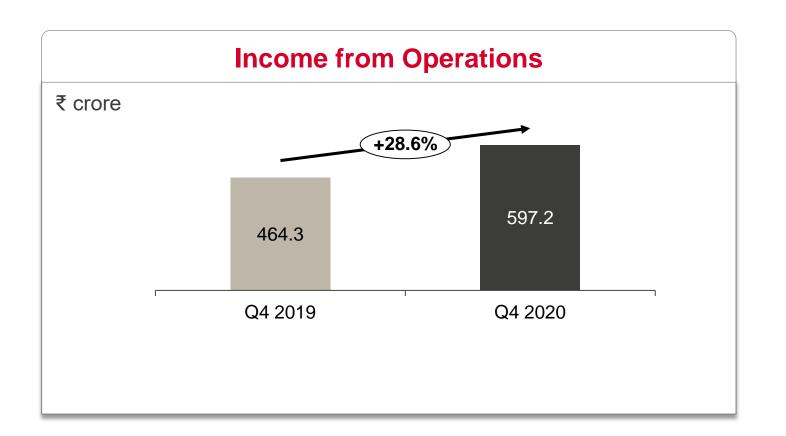


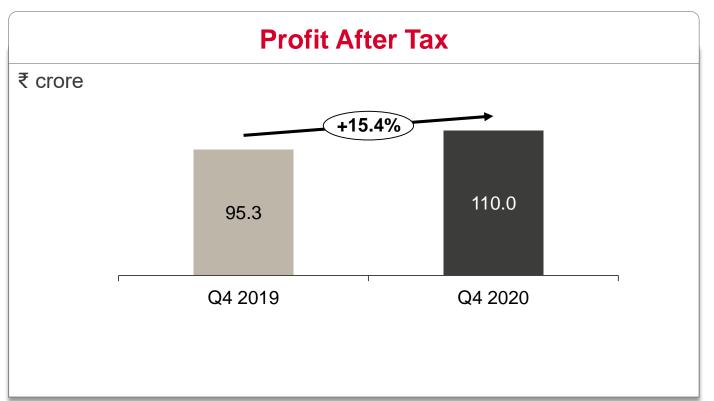






Q4 2020 Financial results



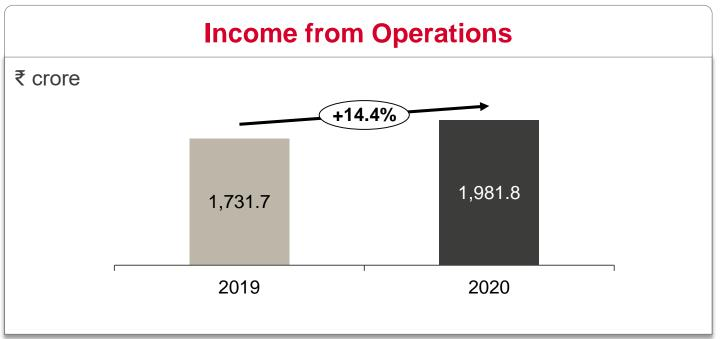


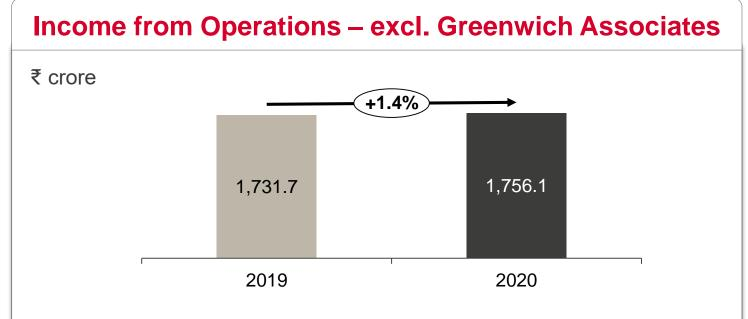
- Income from operations for the quarter up 28.6%
- Profit after tax for the quarter grew by 15.4%
- Final dividend of ₹ 14 per share recommended. Total dividend of ₹ 33 per share for the year 2020 vs. Rs 32 per share previous year

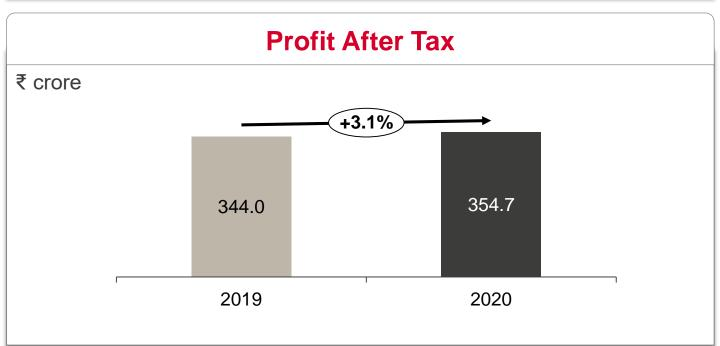


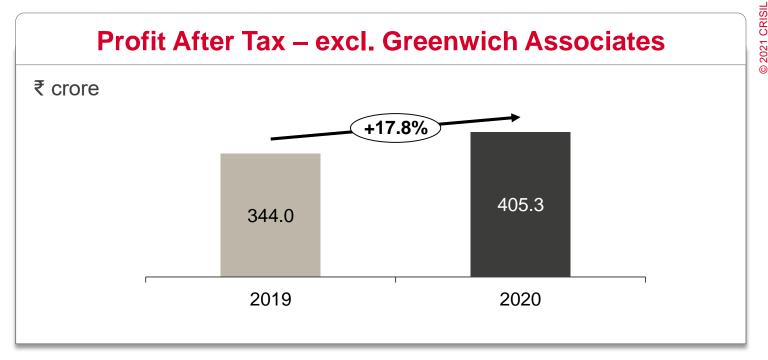
Note: Numbers rounded off to first decimal

FY 2020 Financial results









Note: Numbers rounded off to first decimal

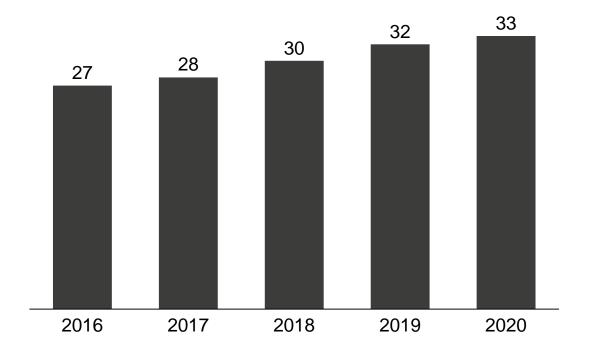


9 2021 CBISII 14d All rights research

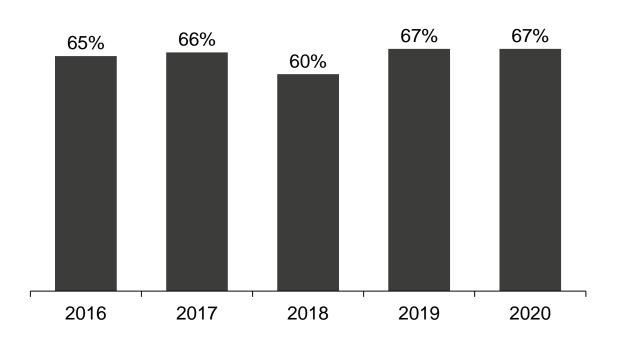
Consistent track record of high dividend payment

Total dividend[#] (in ₹ / Share)

Dividend payout* (as a % of PAT)



Per equity share of face value of Re. 1 each



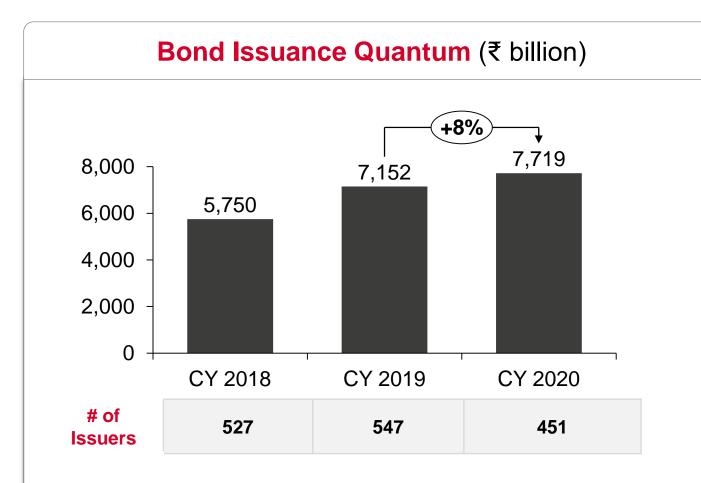
*Excludes Dividend Distribution Tax



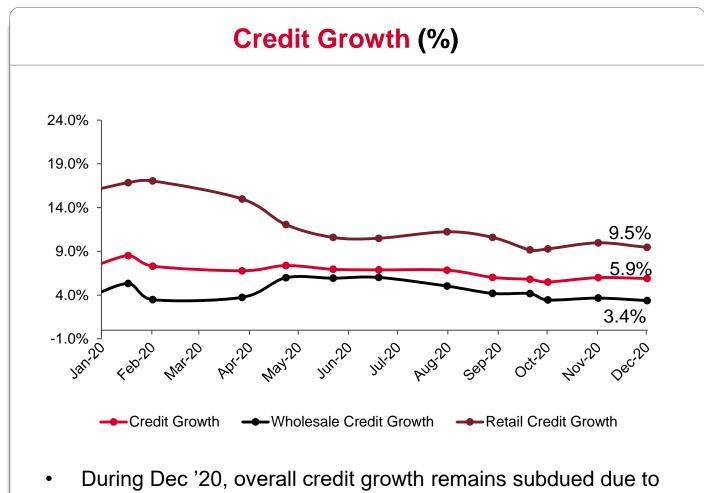




Capital markets issuers saw decline during the year, overall credit growth remains subdued due to dip in industry credit



- In 2020, bond issuances remained range bound y-o-y largely concentrated at AAA
- Further, the number of bond issuers also saw a sharp dip

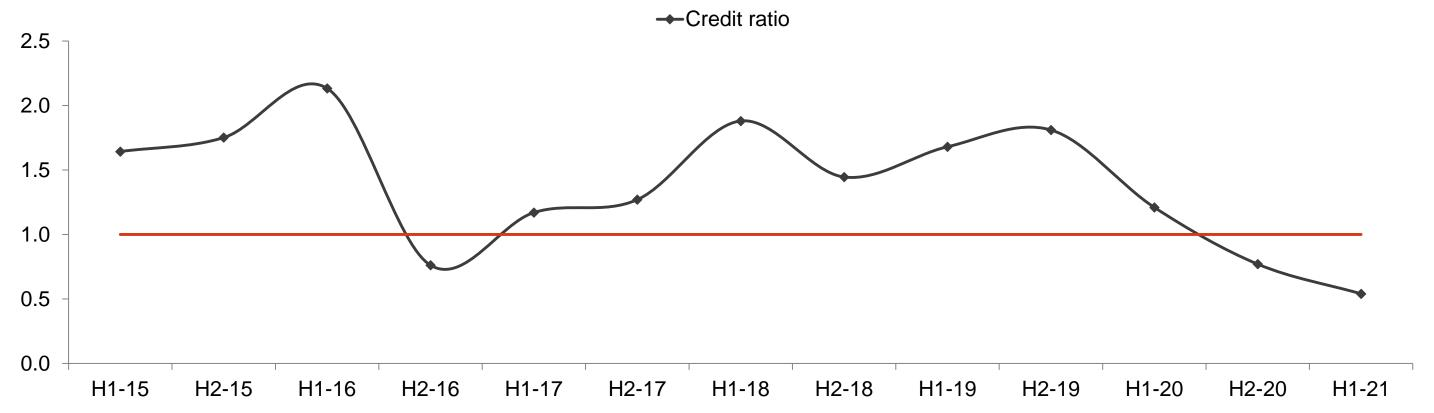


- During Dec '20, overall credit growth remains subdued due to contraction in credit to large industries
- Services & agriculture sector witnessed some uptick during the period

Source: RBI, SEBI, Ministry of Finance, Prime Database, CRISIL



Pandemic grips credit quality leading to fewer upgrades weakening credit ratio



Source: CRISIL

Credit ratio is defined as the ratio of number of upgrades to number of downgrades. A ratio of more than 1 indicates there are more upgrades than downgrades, and vice versa. Credit ratio excludes rating actions on non-cooperative issuers.

- Economic impact of the lockdown and gradual demand recovery kept credit ratio weak, with downgrades significantly outnumbering upgrades – at 161 upgrades vs 296 downgrades between April 1 and September 30
- RBI's loan moratorium has provided a breather to corporates (especially sub-investment grade firms)
- However, number of ratings on negative watch or outlook has doubled since September 2019



Ratings: Highlights



Particulars (₹ cr)	Q4 2019	Q4 2020
Income from Operations	141.5	150.7
Segment Profits	62.6	58.0
Margin	44.2%	38.5%

Particulars (₹ cr)	2019	2020
Income from Operations	544.8	565.0
Segment Profits	219.5	226.7
Margin	40.3%	40.1%

Note: Numbers rounded off to first decimal



Business update

- The Ratings segment registered healthy growth driven by performance of Large Corporate Ratings
- During the year, the bond market increased by 8% y-o-y by in quantum with lower no. of issuers (-18%)
- Our differentiated positioning and high quality of Ratings helped client wins through the year. However, constrained credit growth impacted the mid-corporate ratings, thus off setting growth in the segment
- Completed segregation of credit ratings business into a wholly owned subsidiary, CRISIL Ratings Limited, during Q4 with no impact on clients and other stakeholders
- GAC increased collaboration with SPGI on enhanced surveillance, data and transformation projects, as well as partnered on ESG



Innovation & Franchise

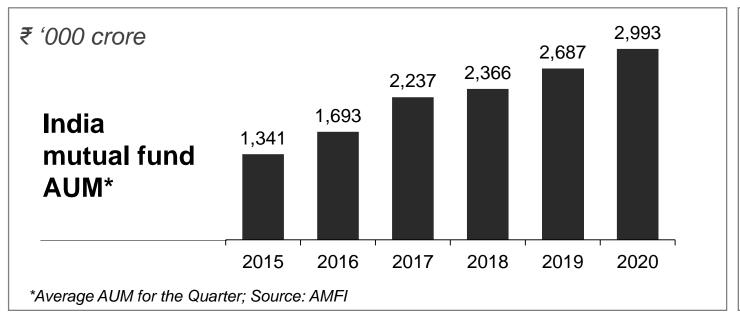
- Launched Ratings Analytica, a personalised portal and mobile application (app)
- Hosted our flagship event 'NBFCs Navigating the pandemic'
- During the year released over 100 PRs and hosted ~30 webinars covering key sectors such as agrochemicals, InvITs/REITS, hospitals, fertilizers, dairy etc.

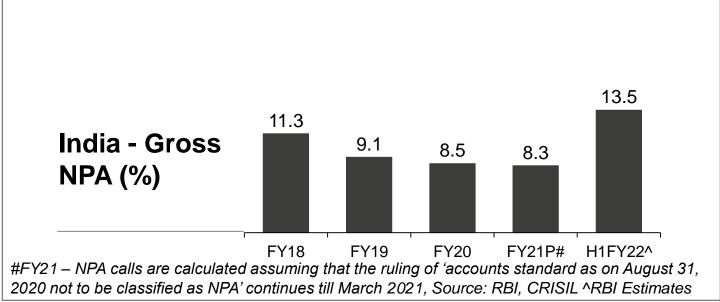


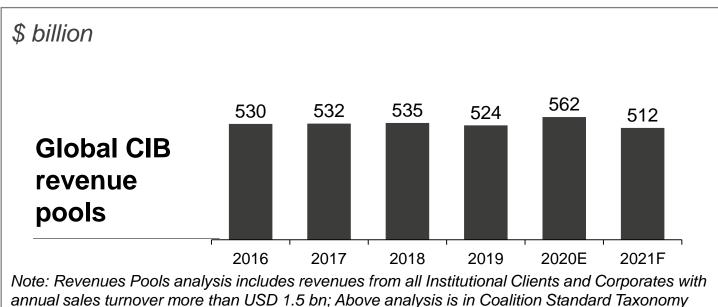




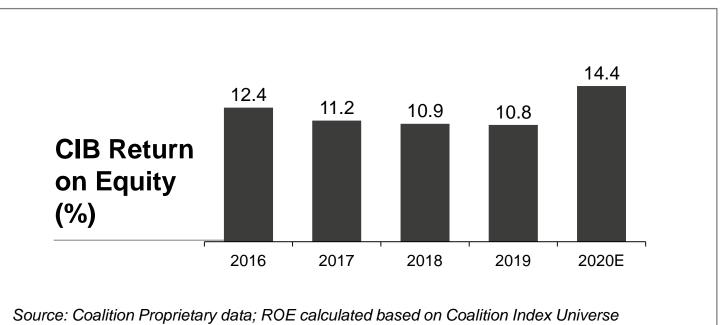
Indian MF AUM end the year on a high; Globally, CIBs benefited from trading revenues, however pressure continues







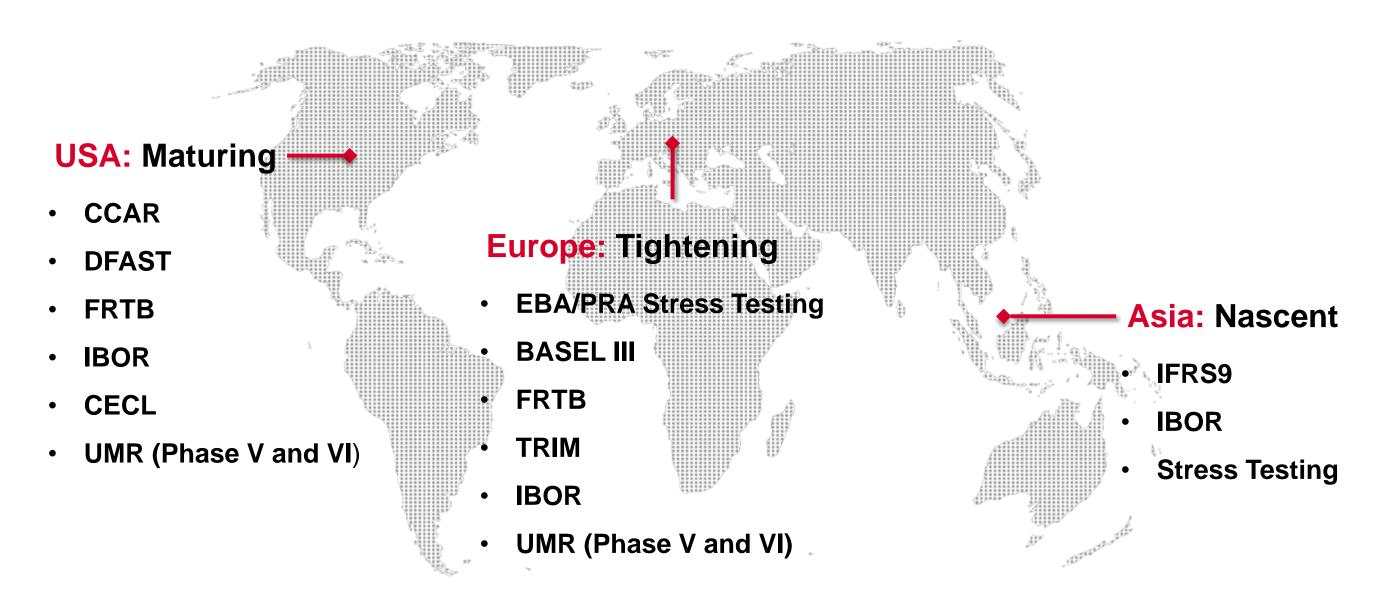
Source: Coalition Proprietary data





2021 CRISIL Ltd. All rights reserved.

Evolving regulations present opportunities



CCAR: Comprehensive Capital Analysis and Review

DFAST: Dodd-Frank Act Stress Tests CECL: Current Expect Credit Loss EBA: European Banking Authority

MiFID: Markets in Financial Instruments Directive

UMR: Uncleared Margin Rules

PRA: Prudential Regulation Authority
TRIM: Targeted Review of Internal Models

IFRS: International Financial Reporting Standards

IBOR: Interbank Lending Rate

FRTB: Fundamental Review of Trade Book



3 2021 CRISIL Ltd. All rights reserved.

An S&P Global Company

Research: Highlights



Particulars (₹ cr)	Q4 2019	Q4 2020
Income from Operations	288.8	406.8
Segment Profits	61.9	71.1
Margin	21.4%	17.5%

Particulars (₹ cr)	2019	2020
Income from Operations	1,044.4	1,282.7
Segment Profits	233.7	209.0
Margin	22.4%	16.3%

Excluding Greenwich, the Research segment revenue was lower by 1.0% in Q4 and higher by 1.2% for 2020



Business update

- Research segment grew strongly driven by Global Research & Analytics (GR&A) performance and acquisition of Greenwich
- GR&A saw growth with addition of new logos in traditional areas such as model and traded risk. The business also witnessed traction in non-financial and credit risk
- Growth in the segment was offset by weak performance in Coalition, which saw headwinds due to cost pressures faced by global banks
- India research continued to provide relevant insights and solutions to its domestic clients
- Current year financials include one-time acquisition related costs and impact of Covid as client decisioning slowed across markets we serve



Innovation & Franchise

- Launched India's first AIF benchmarks.
- New analytics / research District level risk tracking dashboards,
 Pandemic perspectives Greenwich Investor resilience index
- Hosted Flagship event "India Investment Research Conclave"
- Hosted multiple roundtables covering topics such as LIBOR transition, ESG and stress testing; ~50 PRs and webinars on key sectors including steel, cement, pharma, agriculture, telecom, investment banks, commercial banks and asset managers

27

Note: Numbers rounded off to first decimal





Focus on infrastructure and technology adoption to create emerging needs for analytics, risk and infra solutions



Infrastructure Advisory

- ₹100 trillion spend on Infra over next 4 to 5 years with higher budgeted capex on Infra proposed for 2021
- Recent budget announced several steps towards enabling financing for the infrastructure sector – e.g. creation of Development Finance Institution (DFI)
- Increasing emphasis on end-to-end solution, and technology-enabled project monitoring dashboards
- Mixture of funding strategies non-sovereign lending, foreign investment, PPP model and asset monetization



Risk Solutions

- Need for integrated credit and risk solutions, combining client workflow and data analytics
- Focus on digital enablement across the financial services
- Demand driven by regulatory norms, reporting and compliance needs
- Financial services firms move from an on-premise model to cloud-enabled offerings



Advisory: Highlights



Particulars (₹ cr)	Q4 2019	Q4 2020
Income from Operations	34.0	39.8
Segment Profits	2.6	6.4
Margin	7.6%	16.1%

Particulars (₹ cr)	2019	2020
Income from Operations	142.5	134.1
Segment Profits	12.7	10.1
Margin	8.9%	7.5%



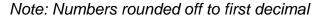
Business update

- The Advisory segment witnessed good traction during the quarter
- New mandates won in areas of regulatory reporting, credit risk and select city infrastructure projects
- However, the segment witnessed impact of delayed decision making and implementation delays given Covid-19 pandemic impacting full year margins



Innovation & Franchise

- Launched portfolio impact assessment offering, to guide clients on addressing the impact of COVID-19
- Launched the new ICON platform with new-age risk assessment models
- Participated as knowledge partners in 3rd World Utility Summit on theme 'Utility next for electricity utilities'
- Hosted multiple webinars during the year on key topics such as Project Finance & PPP Financial Modelling, Contract Development & Management for Urban and Climate PPP Projects





Risks



Prolonged impact of Covid-19 pandemic and delay in economic revival



Evolving regulatory environment



Information security and cyber-related risks



Adverse currency movement



Intense competition



Reputation risk







In Summary,



CRISIL's businesses demonstrated resilience underpinned by its strong and increasing relevance of best in class insights, opinions and analytics in a year of uncertainty



CRISIL's financial performance in 2020 was driven by its differentiated positioning, new client additions across business segments and a strong focus on efficiencies



Sharp economic recovery benefiting from a low base and expansionary India budget expected to spur growth in 2021



Our focus on strengthening the core, commercialization of new offerings and continued investments in technology and talent to augur well for driving future growth



About CRISIL

CRISIL is a leading, agile and innovative global analytics company driven by its mission of making markets function better.

It is India's foremost provider of ratings, data, research, analytics and solutions with a strong track record of growth, culture of innovation, and global footprint.

It has delivered independent opinions, actionable insights, and efficient solutions to over 100,000 customers through businesses that operate from India, the US, the UK, Argentina, Poland, China, Hong Kong and Singapore.

It is majority owned by S&P Global Inc, a leading provider of transparent and independent ratings, benchmarks, analytics and data to the capital and commodity markets worldwide.

For more information, visit www.crisil.com

Connect with us: LINKEDIN | TWITTER | YOUTUBE | FACEBOOK | INSTAGRAM

CRISIL Privacy Notice

CRISIL respects your privacy. We use your contact information, such as your name, address, and email id, to fulfil your request and service your account and to provide you with additional information from CRISIL and other parts of S&P Global Inc. and its subsidiaries (collectively, the "Company) you may find of interest. For further information, or to let us know your preferences with respect to receiving marketing materials, please visit www.crisil.com/privacy. You can view the Company's Customer Privacy at https://www.spglobal.com/privacy

Last updated: May 2018

For further information contact: investors@crisil.com

