

June 2023

Securitisation transactions rated by CRISIL Ratings

Performance update till December 2022



Structured Finance Ratings

Krishnan Sitaraman

Senior Director Tel: +91 22 3342 8070

Email: krishnan.sitaraman@crisil.com

Deepanshu Singla

Associate Director Tel: +91 22 3342 3402

Email: deepanshu.singla@crisil.com

Sanchit Arora

Manager

Tel: +91 22 3342 3000

Eamil: sanchit.arora1@crisil.com

Vikram Raj Iyer

Senior Rating Analyst Tel: +91 22 4040 5869

Email: VIKRAM.IYER@crisil.com

Tripti Jha

Senior Rating Analyst Tel: +91 22 4254 3666 Email: tripti.jha@crisil.com Ajit Velonie

Senior Director

Tel: +91 22 3342 3000

Email: ajit.velonie@crisil.com

Jatin Gajwani

Team Leader

Tel: +91 22 3342 3000

Email: jatin.gajwani@crisil.com

Divackar Chandrasekhar

Manager

Tel: +91 22 3342 3000

Email:

divackar.chandrasekhar@crisil.com

Niharika Mishra

Senior Rating Analyst Tel: +91 22 3342 3000

Email: NIHARIKA.MISHRA@crisil.com

Dhairya Shah

Senior Rating Analyst Tel: +91 22 4254 4153

Email: Dhairya.Shah@crisil.com

Wazeem Aboobacker

Associate Director Tel: +91 22 3342 3000

Email: wazeem.a@crisil.com

Prateek Saraf

Manager

Tel: +91 22 3342 3000

Email: prateek.saraf@crisil.com

Ankita Singh

Senior Rating Analyst Tel: +91 22 3342 3000

Email: ANKITA.SINGH@crisil.com

Anand Rao

Rating Analyst

Tel: +91 22 4254 4153

Email: Anand.Rao@crisil.com

Krisha Ketan Parikh

Executive

Tel: +91 22 4254 4153

Email: krisha.parikh@crisil.com

Business development

Viral Malia

Director

Tel: +91 22 3342 3497 Email: viral.malia@crisil.com

Dolly Parmar

Director

Email: dolly.parmar@crisil.com

Arihant A Dudhodia

Director

Email: arihant.dudhodia@crisil.com

Deep Shikha

Director

Email: deepshikha.singh@crisil.com

Anand Agarwal

Director

Tel: +91 124 672 2118

Email: anand.agarwal@crisil.com

Hemant J Bilay

Director

Email: hemant.bilay@crisil.com

Aparna Kirubakaran

Director

Email: aparna.kirubakaran@crisil.com

Satyendra Yadav

Director

Email: satyendra.yadav@crisil.com

Rajendra Lodd

Director

Tel: +91 44 6656 3107

Email: rajendra.lodd@crisil.com

Megha Agrawal

Director

Email: megha.agrawal@crisil.com

Danish Jamali

Director

Email: danish.jamali@crisil.com



Table of content

Rating action summary	4
New ratings assigned	4
Rating withdrawals	
Rating conversions	7
Rating transitions	8
Performance of securitised pools across asset classes	9
Performance Update - Vehicle Pools	9
Performance Update – MBS Pools	10
Performance Update - Two Wheeler Pools	11
Performance Update – SME Pools	11
Asset backed securities (ABS)	12
Vehicle loan pools	12
Two-wheeler loan pools	18
Microfinance loan pools	20
SME loan pools	21
Other loan pools	23
Mortgage backed securities (MBS)	
Glossary	29
Performance indicators	29
Abbreviations	30

Rating action summary

Table 1 provides the summary of new ratings assigned, rating actions taken and ratings reaffirmed between October 1, 2022 to December 31, 2022

Table 1: Summary of ratings during the period

Туре о	f rating	Number of ratings
New	atings	19
Rating c	onversion	21
Rating rea	affirmation	124
Dationturnaitions	Upgrades	4
Rating transitions	Downgrades	6
Rating wi	thdrawals	42

New ratings assigned

Table 2 provides the details of the new pools that were securitised between between October 1, 2022 to December 31, 2022

Table 2: New pools rated during the period

S. No.	Originator / Seller	Transaction name	Asset class	Instrument details	Rated amount (Rs Cr)	Seasoning (months)	Pool IRR	Loan to value	Original pool tenure (months)	Scheduled subordination	Credit enhancement	Rating/ credit opinion assigned
1	Muthoot Capital	Plutus 09	Two-wheeler	Series A1 PTCs	107.6	7.6	23.0%	76.6%	26.1	25.5%	7.5%	Provisional CRISIL AA (SO)
	Services Limited	2022	loans	Series A2 PTCs	3.7	7.0	23.070	70.070	20.1	22.0%	7.370	Provisional CRISIL A+ (S0)
2	Avanti Finance Private Limited	Seal 09 2022	Unsecured loans	Series A1 PTCs	10.7	6.5	25.0%	NA	19.2	20.1%	5.0%	Provisional CRISIL A- (SO)
3	Edelweiss Housing Finance Limited	ML TRUST 7	Mortgage loans	Series A1 PTCs	15.6	25.8	12.5%	60.0%	210.5	55.6%	7%	Provisional CRISIL A (SO)
4	KrazyBee Services Private Limited	Nimbus 2022 PL Ayra	Unsecured loans	Series A1 PTCs	32.0	4.7	21.2%	-	14.1	14.7%	10%	Provisional CRISIL A- (SO)
	Obsissor Figure	0	Vehicle	Series A PTCs	385.6						9.9%	Provisional CRISIL AAA (SO)
5	Shriram Finance Limited	Sansar Trust AUG 2022 IV	loans	Second Loss Facility	18.9	7.8	17%	67.3%	42	13.2%	5.0%	Provisional CRISIL BBB+ (SO) equivalent
6	Sundaram Finance Limited	SHRI Trust AK 2023	Vehicle loans	Series A PTCs	320.7	12.4	9.6%	82.4%	47.0	2.8%	7.9%	Provisional CRISIL AAA (SO)
_	Manba Finance	Meliora 2W	Two-wheeler	Series A1 (a) PTCs	9.0		44 50/	00.004	0.7	24.5%	F0/	Provisional CRISIL A+ (S0)
7	Limited	2022	loans	Series A1 (b) PTCs	0.6	6.9	11.5%	80.6%	27	23.7%	5%	Provisional CRISIL A (SO)
8	Vriksh Advisors Private Limited	PIRG SDI 2 Trust	Lease loans	Series 1 Senior Tranche PTCs	6.9	-	22.8%	-	36	0.9%	18.3%	Provisional CRISIL BB (S0)
9	VFS Capital Limited	Utsav	Microfinance loans	Series A1 PTCs	35	6.4	20.3%	-	19.9	16.2%	9.7%	Provisional CRISIL A (SO)
10	Cholamandalam Investment and	PLATINUM TRUST	Vehicle loans	Series A PTCs	937.5	13.7	13.6%	85.2%	58.2	11.8%	7.5%	Provisional CRISIL AAA (SO)

Ratings



S. No.	Originator / Seller	Transaction name	Asset class	Instrument details	Rated amount (Rs Cr)	Seasoning (months)	Pool IRR	Loan to value	Original pool tenure (months)	Scheduled subordination	Credit enhancement	Rating/ credit opinion assigned
	Finance Company Limited	OCTOBER 2022 – TRANCHE I		Second Loss Facility	42.2						3.0%	Provisional CRISIL BBB+ (SO) equivalent
11	Vriksh Advisors Private Limited	PIRG SDI 3 Trust	Lease loans	Series 1 PTCs	8.4	-	15.1%	-	36.0	-	16.1%	Provisional CRISIL BBB (S0)
12	Muthoot Microfin Limited	Kepler Trust 11 2022	Microfinance loans	Series A1 PTCs	102.6	7.2	20.7%	-	23.9	21.7%	9.50%	Provisional CRISIL AA (SO)
13	Sundaram Finance Limited	SHRI Trust AL 2023	Vehicle loans	Series A PTCs	184.8	8.1	8.9%	82.1%	46.2	2.2%	9.92%	Provisional CRISIL AAA (SO)
14	Muthoot Microfin Limited	Adam Trust 10 2022	Microfinance loans	Series A1 PTCs	101.7	4.6	22.8%	-	24.0	25.4%	7.5%	Provisional CRISIL AA (SO)
15	SK Finance Limited	VINAYAK 11 2022	Vehicle loans	Series A PTCs	100.0	9.5	18.2%	82.9%	42.1	28.6%	3.0%	Provisional CRISIL AA+ (S0)
16	Muthoot Capital Services Limited	Nimbus 2022 2W Bristol	Two-wheeler loans	Series A1 PTCs	73.9	7.8	23.8%	85.3%	32.2	30.0%	6.0%	Provisional CRISIL AA (SO)
17	Edelweiss Housing Finance Limited	ML Trust 10	Mortgage loans	Series A1 PTCs	43.1	10.3	12.9%	63.5%	203.0	53.0%	10.0%	Provisional CRISIL AA- (SO)
18	SK Finance Limited	Brahma T2 12 2022	Vehicle loans	Series A1 PTCs	106.6	11.3	15.4%	81.8%	49.8	27.3%	3.0%	Provisional CRISIL AA+ (SO)
19	Vriksh Advisors Private Limited	PIRG SDI 4 Trust	Lease loans	Series 1 Senior Tranche PTCs	18.8	-	15.7%	-	36.0	-	12.0%	Provisional CRISIL BB (SO)

Rating withdrawals

Table 3 provides the details of the transactions whose ratings / credit opinions were withdrawn between October 1, 2022 to December 31, 2022

Table 3: Transactions where ratings / credit opinions were withdrawn

S. No.	Originator/ seller	Transaction name	Asset class	Instrument details	Previous rating/ credit opinion
1	SK Finance Limited	Northern Arc 2020 CV Salva	Vehicle loans	Series A1 PTCs	CRISIL AA+ (SO)
	SK Finance Limited	Northern Arc 2020 CV Salva	venicle loans	Series A2 PTCs	CRISIL AA- (SO)
				Series A PTCs	CRISIL AAA (SO)
2	Tata Motors Finance Limited	Indian Receivable Trust MAR19 B	Vehicle loans	SLF	CRISIL BBB+ (S0) Equivalent
3	India Infoline Finance Limited	IIFL ROBUST CV TRUST NOV 2018	Vehicle loans	Series A PTCs	CRISIL AAA (SO)
4	IIFL Finance Limited	Sparkle Gold Trust July 2021	Gold loans	Series A PTCs	CRISIL AA+ (SO)
10	Shriram City Union Finance Limited	Mobil Trust Series 19	Two-wheeler loans	Series A1 PTCs	CRISIL AAA (SO)
				Series A PTCs	CRISIL AAA (SO)
11	Shriram Finance Limited	Sansar Trust September 2019 IV	Vehicle loans	SLF	CRISIL BBB+ (S0) Equivalent
12	Sundaram Finance Limited	SHRI Trust AA 2019	Vehicle loans	Series A PTCs	CRISIL AAA (SO)
				Series A1 PTCs	CRISIL AAA (SO)
13	Poonawalla Fincorp Limited	MFL Securitisation Trust LXXXIII	Vehicle loans	Series A2 PTCs	CRISIL AAA (SO)
				SLF	CRISIL BBB+ (S0) Equivalent
1/	Decrevalle Fincers Limited	MEL CECUPITICATION TRUCT YOU	Vahiala laana	Series A1 PTCs	CRISIL AAA (SO)
14	Poonawalla Fincorp Limited	MFL SECURITISATION TRUST XCIV	Vehicle loans	Series A2 PTCs	CRISIL AAA (SO)

S. No.	Originator/ seller	Transaction name	Asset class	Instrument details	Previous rating/ credit opinion
				SLF	CRISIL A+ (SO) Equivalent
15	Digity adit Einanaa Brivata Limitad	Northern Are 2021 CDI Cuinovers Book	Unsecured loans	Series A1 PTCs	CRISIL A- (SO)
15	Digikredit Finance Private Limited	Northern Arc 2021 SBL Guinevere Beck	Offsecured toaris	Series A2 PTCs	CRISIL BB+ (SO)
16	Sundaram Finance Limited	SHRI TRUST AB 2020	Vehicle loans	Series A PTCs	CRISIL AAA (SO)
17	SK Finance Limited	Sparks 09 2020	Vehicle loans	Series A1 PTCs	CRISIL AAA (SO)
18	Tata Motors Finance Limited	INDIAN RECEIVABLE PGDA NOV 20 A	Vehicle loans	Acquirer payouts	CRISIL A+ (SO) Equivalent
19	Tata Motors Finance Limited	INDIAN RECEIVABLE PGDA DEC 20 A	Vehicle loans	Acquirer payouts	CRISIL BBB+ (S0) Equivalent
20	Tata Motors Finance Limited	INDIAN RECEIVABLE PGDA DEC 20 B	Vehicle loans	Acquirer	CRISIL BBB+ (SO)
21	Marigold Trust 2019	Marigold Trust 2019	Mortgage loans	Certificates	CRISIL AAA (SO)
22	Shriram City Union Finance Limited	Mobil Trust Series 20	Two-wheeler loans	Series A1 PTCs	CRISIL AAA (SO)
23	Shriram City Union Finance Limited	Mobil Trust Series 21	Two-wheeler loans	Series A PTCs	CRISIL AAA (SO)
24	Shriram Finance Limited	Sansar Trust June 2019 IV	Vehicle loans	Series A PTCs	CRISIL AAA (SO)
25	Clix Finance India Private Limited	Credavenue Ardent12 2020	Lease loans	Series A1 PTCs	CRISIL AA+ (SO)
26	Tata Motors Finance Limited	Indian Dessivable Truck Ive 10 A	Vahiala laana	Series A PTCs	CRISIL AAA (SO)
26	rata wotors Finance Limited	Indian Receivable Trust Jun 19 A	Vehicle loans	SLF	CRISIL BBB+ (SO) Equivalent
27	WheelsEMI Private Limited	Zen Trust June 21	Two-wheeler loans	Series A1 PTCs	CRISIL A (SO)
28	IndoStar Capital Finance Limited	Star CV Trust May 2019	Vehicle loans	Series A PTCs	CRISIL AAA (SO)
29	IndoStar Capital Finance Limited	Star CV Trust June 2019	Vehicle loans	Series A PTCs	CRISIL AAA (SO)
30	IndoStar Capital Finance Limited	Star CV Trust September 2019	Vehicle loans	Series A PTCs	CRISIL AAA (SO)
				Series A PTCs	CRISIL AAA (SO)
31	Shriram Finance Limited	Sansar Trust August 2019	Vehicle loans	SLF	CRISIL BBB+ (SO) Equivalent
32	Riviera Investors Private Limited	Northern Arc 2021 SBL Krillin	Unsecured loans	Series A1 PTCs	CRISIL BBB+ (SO)
	Cholamandalam Investment and			Series A PTCs	CRISIL AAA (SO)
34	Finance Company Limited	Platinum Trust September 2019 - Tranche II	Vehicle loans	SLF	CRISIL A+ (SO) Equivalent
35	Tata Motors Finance Limited	Indian Receivable Trust SEP19 E	Vehicle loans	Series A PTCs	CRISIL AAA (SO)
36	Indiabulls Housing Finance Limited	Innovation Trust XXX	Mortgage loans	Series A PTCs	CRISIL AA (SO)
30	mulabulis nousing rinance Limiteu	IIIIIOVALIOII ITUSE XXX	Wortgage toans	Series B PTCs	CRISIL AAA (SO)
37	SK Finance Limited	Viola 09 2020	Vehicle loans	Series A1 PTCs	CRISIL AAA (SO)
38	Indiabulls Housing Finance Limited	Innovation Trust XXII Feb 15	Mortgage loans	Series A PTCs	CRISIL AAA (SO)
39	Indiabulls Housing Finance Limited	Innovation Trust XXIV Sept 2016	Mortgage loans	Series A PTCs	CRISIL AAA (SO)
40	Indiabulls Housing Finance Limited	Innovation Trust XXX Nov 2018	Mortgage loans	Series A PTCs	CRISIL AAA (SO)
41	IIFL Finance Limited	Shining Metal Trust September 2021	Gold loans	Series A PTCs	CRISIL AAA (SO)
42	Riviera Investors Private Limited	Northern Arc 2021 SBL Bulma	Unsecured loans	Series A1 PTC	CRISIL BBB+ (SO)



Rating conversions

Table 4 provides the details of the pools that have witnessed rating conversions between October 1, 2022 to December 31, 2022

Table 4: Pools that have witnessed rating conversions

S. No.	Originator name	Transaction name	Asset class	Instrument details	Previous rating/ credit opinion	Rating/ credit opinion assigned
1	Manba Finance Limited	Stella 2W 2022	Two-wheeler loans	Series A1 SNs	Provisional CRISIL A+ (S0)	CRISIL A+ (SO)
2	Muthoot Capital Services Limited	Indigo 005	Two-wheeler loans	Series A1 PTCs	Provisional CRISIL AA (SO)	CRISIL AA (SO)
0	Mush and Ormital Ormital Limital	District 00 2000	To a colo al anta ana	Series A1 PTCs	Provisional CRISIL AA (SO)	CRISIL AA (SO)
3	Muthoot Capital Services Limited	Plutus 09 2022	Two-wheeler loans	Series A2 PTCs	Provisional CRISIL A+ (S0)	CRISIL A+ (SO)
4	Manba Finance Limited	Invictus 2W 2022	Two-wheeler loans	Series A1 SNs	Provisional CRISIL A+ (S0)	CRISIL A+ (SO)
5	Ugro Capital Limited	Nimbus 2022 UBL Libra	Unsecured loans	Series A PTC	Provisional CRISIL A+ (S0)	CRISIL A+ (SO)
6	Ugro Capital Limited	Iris July 2022	Unsecured loans	Series A1 PTCs	Provisional CRISIL A (SO)	CRISIL A (SO)
7	IndoStar Capital Finance Limited	Ithaca CV Trust Jun 2022	Vehicle loans	PTCs	Provisional CRISIL AAA (SO)	CRISIL AAA (SO)
8	Ugro Capital Limited	Leo August 2022	Unsecured loans	Series A1 PTCs	Provisional CRISIL A (SO)	CRISIL A (SO)
9	SK Finance Limited	Brahma 08 2022	Vehicle loans	Series A1 PTCs	Provisional CRISIL AA+ (S0)	CRISIL AA+ (SO)
10	Ugro Capital Limited	AIRAWAT August 2022	Unsecured loans	Series A1 PTCs	Provisional CRISIL AA- (SO)	CRISIL AA- (SO)
11	Vriksh Advisors Private Limited	PIRG SDI 1 Trust	Lease loans	Series 1 Senior Tranche PTCs	Provisional CRISIL BB (SO)	CRISIL BB (SO)
12	Muthoot Capital Services Limited	Nimbus 2022 2W Arrowtown	Two-wheeler loans	Series A1 PTCs	Provisional CRISIL AA (SO)	CRISIL AA (SO)
13	Avanti Finance Private Limited	Seal 09 2022	Unsecured loans	Series A1 PTCs	Provisional CRISIL A- (SO)	CRISIL A- (SO)
14	ECL Finance Limited	UBL Trust 14	Business loans	Senior Tranche PTCs	Provisional CRISIL AA- (SO)	CRISIL AA- (SO)
15	Muthoot Microfin Limited	Antenna Trust 08 2022	Microfinance loans	Series A1 PTCs	Provisional CRISIL A+ (S0)	CRISIL A+ (SO)
16	Muthoot Microfin Limited	Nimbus 2022 MFI LEO	Microfinance loans	Series A1 PTCs	Provisional CRISIL AA (SO)	CRISIL AA (SO)
	Chalamandalam layantarantan d	DI ATINI IM TRUCT CERSOSS		Series A PTCs	Provisional CRISIL AAA (S0)	CRISIL AAA (SO)
17	Cholamandalam Investment and Finance Company Limited	PLATINUM TRUST SEP2022 – TRANCH II	Vehicle loans	Second loss facility	Provisional CRISIL BBB+ (SO) Equivalent	CRISIL BBB+ (SO) Equivalent
				Series A SNs	Provisional CRISIL AAA (SO)	CRISIL AAA (SO)
18	Shriram Finance Limited	Sansar Trust AUG 2022 IV	Vehicle loans	Second loss facility	Provisional CRISIL BBB+ (SO) Equivalent	CRISIL BBB+ (SO) Equivalent
19	Manba Finance Limited	Felix 2W 2022	Two-wheeler loans	Series A1 SNs	Provisional CRISIL A+ (S0)	CRISIL A+ (SO)
20	Manha Finance Limited	Maliana OW 2000	Tura urba de la color	Series A1(a) PTCs	Provisional CRISIL A+ (S0)	CRISIL A+ (SO)
20	Manba Finance Limited	Meliora 2W 2022	Two-wheeler loans	Series A1(b) PTCs	Provisional CRISIL A (SO)	CRISIL A (SO)
21	KrazyBee Services Private Limited	Nimbus 2022 PL Ayra	Unsecured loans	Series A1 PTCs	Provisional CRISIL A- (SO)	CRISIL A- (SO)

Rating transitions

Table 5 provides the details of the pools that have witnessed rating transition between October 1, 2022 to December 31, 2022

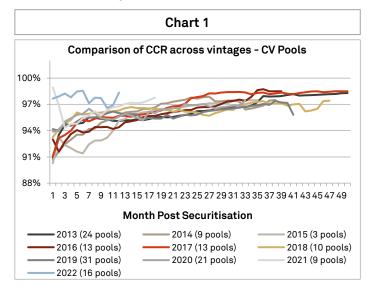
Table 5: Pools that have witnessed rating transition

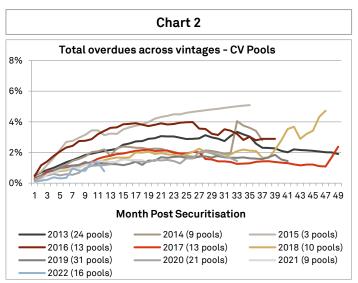
S. No.	Originator name	Transaction name	Asset class	Instrument details	Previous Rating/ Credit Opinion assigned	Revised Rating/ Credit Opinion assigned	Rating action
1	Digikredit Finance Private	Northern Arc 2021 SBL Guinevere	Unsecured loans	Series A1 PTCs	CRISIL A- (SO)	Withdrawn	Withdrawn
'	Limited	Beck	onsecured toans	Series A2 PTCs	CRISIL BBB (SO)	CRISIL BB+ (SO)	Downgrade
2	Digikredit Finance Private Limited	Credavenue Conor 06 2021	Unsecured loans	Series A1 PTCs	CRISIL BBB+ (SO)	CRISIL BB+ (SO)	Downgrade
3	Digikredit Finance Private	Newthern Ave 0004 ODL Ozeilie	Unsecured loans	Series A1 PTCs	CRISIL A- (SO)	CRISIL BB+ (SO)	Downgrade
3	Limited	Northern Arc 2021 SBL Cecilia	Unsecured loans	Series A2 PTCs	CRISIL BBB (SO)	CRISIL BB+ (SO)	Downgrade
4	Digikredit Finance Private Limited	ESTEBAN 09 2021	Unsecured loans	Series A1 PTCs	CRISIL BBB (SO)	CRISIL BB+ (SO)	Downgrade
5	Digikredit Finance Private Limited	Garrison 01 2022	Unsecured loans	Series A1 PTCs	CRISIL BBB (SO)	CRISIL BB+ (SO)	Downgrade
6	Digikredit Finance Private Limited	Nimbus 2022 UBL Senorita	Unsecured loans	Series A1 PTCs	CRISIL BBB+ (S0)	CRISIL BB+ (SO)	Downgrade
7	Edelweiss Housing Finance Limited	ML-5	Mortgage loans	Acquirer Payouts	CRISIL AA (SO)	CRISIL AAA (SO)	Upgrade
8	Edelweiss Housing Finance	HL 5	Manteragalaga	Acquirer Payouts	CRISIL BBB+ (S0)	CRISIL A+ (SO)	Upgrade
ð	Limited	nL 5	Mortgage loans	Acquirer Payouts	CRISIL BBB+ (S0)	CRISIL A (SO)	Upgrade
9	Muthoot Microfin Limited	Marvel Trust 2021	Microfinance loans	Series A1 PTCs	CRISIL A+ (SO)	CRISIL AA+ (SO)	Upgrade
10	Muthoot Microfin Limited	Starlord December 2021	Microfinance loans	Series A1 SNs	CRISIL A+ (SO)	CRISIL AA+ (SO)	Upgrade

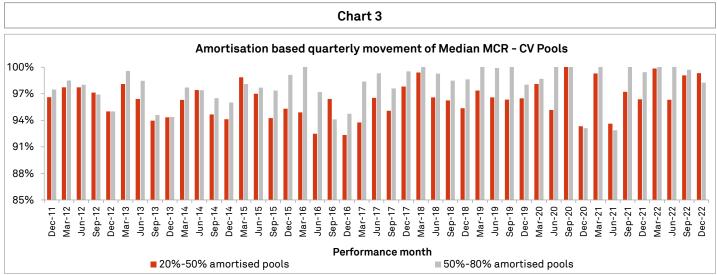


Performance of securitised pools across asset classes

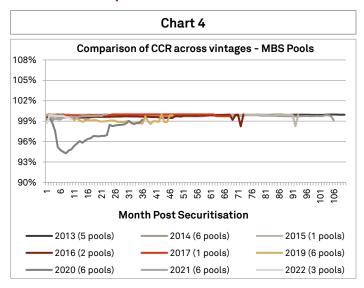
Performance Update - Vehicle Pools

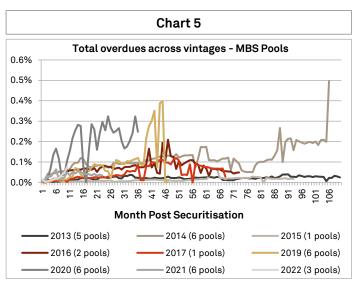


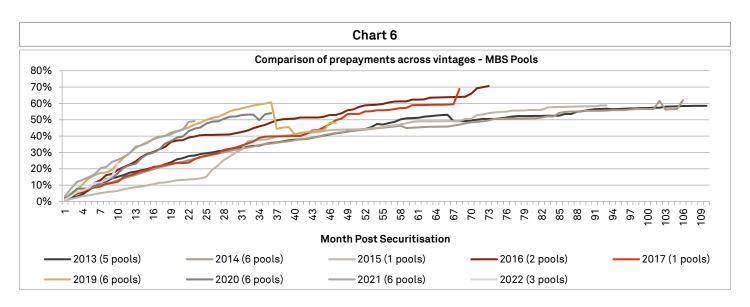




Performance Update - MBS Pools

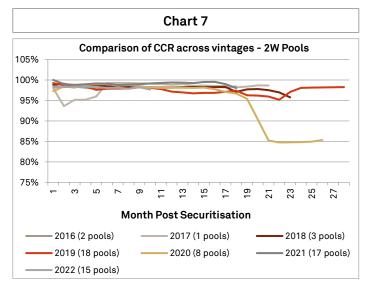


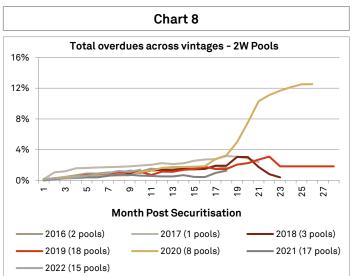




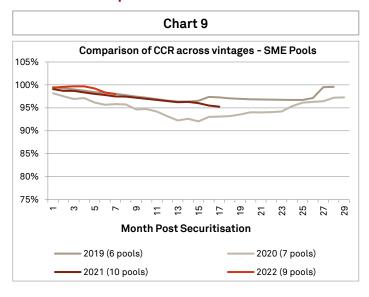


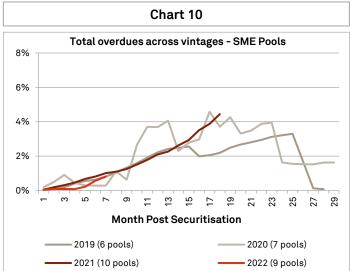
Performance Update - Two Wheeler Pools





Performance Update - SME Pools





Asset backed securities (ABS)

Vehicle loan pools

S.no	. Originator name	Transaction Name	Asset class	Structure	Payout month	MPS	Balance Tenure	Pool Amortisation	CCR	3 month average MCR	Cumulative Prepayments	0+ overdues	90+ dpd	dnd	collateral			Subordination as % of future payouts	TCR	тсс	Rating/Credit opinion
		India Standard Loan Trust LV	CV (59%), PV (41%)	TITP - Series A PTCs	Dec- 22	40	14	88.0%	98.3%	102.0%	20.9%	1.5%	1.2%	0.9%	0.0%	0	80.2%	6.4%	19.0%	Above 20 times	Withdrawn
1	AU Small Finance Bank	India Standard Loan Trust LVI	CV(63.4%), Car(30.3%), CE(3.7%) & Tractor(2.6%)	TITP - Series A PTCs	Dec- 22	36	17	89.1%	98.1%	100.1%	25.4%	1.6%	1.4%	1.3%	0.0%	0	68.6%	24.9%	25.1%	Above 20 times	CRISIL AAA (SO) - Series A PTCs, CRISIL AAA (SO) Equivalent - Liquidity Facility, CRISIL BBB+ (SO) Equivalent - Second Loss Facility
		Platinum Trust December 2019	CV (99%), PV (1%)	TITP - Series A PTCs	Dec- 22	36	18	79.8%	97.0%	99.5%	14.9%	1.3%	1.0%	0.7%	0.0%		60.8%	39.8%	28.3%	Above 20 times	Withdrawn
		Platinum Trust March 2020 - Tranche II	Tractor (55%), CV (43%), PV (2%)	TITP - Series A PTCs	Dec- 22	33	20	86.0%	98.0%	99.5%	12.0%	1.4%	0.9%	0.6%	0.0%		86.5%	56.8%	9.0%	Above 20 times	Withdrawn
2	Cholamandalam Investment and Finance	Platinum Trust March 2021 - Tranche II	CV (1%), Tractor (99%)	TIUP - Series A PTCs	Dec- 22	21	27	61.3%	96.2%	91.7%	7.6%	2.8%	2.4%	1.6%	0.0%		23.0%	12.0%	68.8%		CRISIL AAA (SO) - Series A PTCS CRISIL A (SO) Equivalent - Second Loss facility
	Company Limited	Platinum Trust September 2021	CV (100%)	TITP - Series A PTCs	Dec- 22	15	33	49.8%	99.2%	99.8%	7.9%	0.4%	0.2%	0.1%	0.0%		11.6%	6.1%	83.4%	Above 20 times	CRISIL AAA (S0) - Series A PTCS CRISIL A (S0) Equivalent - Second Loss facility
		Platinum Trust December 2021	CV (68%), PV (32%)	TITP - Series A PTCs	Dec- 22	12	60	43.4%	99.3%	99.5%	5.8%	0.3%	0.1%	0.0%	0.0%		10.2%	6.7%	84.1%	Above 20 times	CRISIL AAA (SO) - Series A PTCS CRISIL A (SO) Equivalent - Second Loss facility



S.no.	Originator name	Transaction Name	Asset class	Structure	Payout month	MPS	Balance Tenure	Pool Amortisation	CCR	3 month average MCR	Cumulative Prepayments	0+ overdues	90+ dpd		Credit collateral utilization	 as a % of	Subordination as % of future payouts	TCR	тсс	Rating/Credit opinion
		Platinum Trust March 2022	CV (61%) PV (39%)	TITP - Series A PTCs	Dec- 22	9	57	30.6%	99.0%	99.1%	4.2%	0.3%	0.1%	0.0%	0.0%	8.5%	8.2%	84.6%	Above 20 times	CRISIL AAA (SO) - Series A PTCS CRISIL A (SO) Equivalent - Second Loss facility
		Platinum Trust June 2022	CV (73%), PV (26%) Tractor (1%)	TITP - Series A PTCs	Dec- 22	6	60	22.1%	99.1%	99.3%	2.7%	0.2%	0.1%	0.0%	0.0%	7.9%	6.3%	86.7%	Not relevant	CRISIL AAA (SO) - Series A PTCS CRISIL A (SO) Equivalent - Second Loss facility
		Platinum Trust July 2022	CV (75%), PV (24%) Tractor (1%)	TITP - Series A PTCs	Dec- 22	5	60	17.2%	98.6%	99.0%	2.7%	0.3%	0.0%	0.0%	0.0%	7.5%	7.7%	85.9%	Not relevant	CRISIL AAA (SO) - Series A PTCS CRISIL A (SO) Equivalent - Second Loss facility
		Platinum Trust September 2022 - Tranche II	CV (74%), PV (4%), Tractor (22%)	TITP - Series A PTCs	Dec- 22	2	58	10.1%	97.2%	-	0.9%	0.2%	0.0%	0.0%	0.0%	6.9%	9.6%	85.1%	Not relevant	CRISIL AAA (SO) - Series A PTCS CRISIL A (SO) Equivalent - Second Loss facility
		Platinum Trust October 2022 - Tranche I	CV (64%), Tractor (36%)	TITP - Series A PTCs	Dec- 22	2	63	3.9%	95.7%	-	0.3%	0.2%	0.0%	0.0%	0.0%	6.9%	10.5%	84.2%	Not relevant	CRISIL AAA (SO) - Series A PTCS CRISIL BBB+ (SO) Equivalent - Second Loss facility
		Venus Trust March 2020	CV (86%), CE (14%)	TITP - Series A PTCs	Nov- 22	32	21	91.5%	96.8%	99.5%	14.8%	2.1%	3.8%	3.1%	0.0%	95.8%	11.9%	3.7%	8.6	Withdrawn
		Venus Trust September 2020	CV (98%), CE (2%)	TITP - Series A PTCs	Dec- 22	27	24	83.5%	98.3%	99.0%	12.4%	1.1%	2.0%	1.4%	0.0%	53.8%	14.8%	40.2%	12.1	Withdrawn
3	UDB Einanaial	Venus Trust March 2021	CV (87%), Tractor (13%)	TITP - Series A PTCs	Dec- 22	20	33	73.4%	97.3%	98.2%	7.9%	2.2%	4.2%	2.5%	0.0%	32.4%	15.3%	58.6%	7.3	CRISIL AAA (SO) - Series A PTCs
		Venus Trust March 2022 A	CE (67%), CV (24%), Tractor (9%)	TIUP - Series A PTCs	Dec- 22	9	47	40.4%	98.4%	98.2%	4.5%	0.7%	0.8%	0.1%	0.0%	13.5%	17.0%	73.9%	Above 20 times	CRISIL AAA (SO) - Series A PTCs
4	IndoStar Capital Finance Limited		CV (72%), PV (21%), CE (5%), Others (2%)	TITP - Acquirer Payouts	Dec- 22	35	20	94.3%	98.2%	111.5%	11.9%	1.5%	2.9%	2.4%	0.0%	Fully Covered	3.3%	0.0%	4.1	CRISIL AA (SO) Equivalent - Acquirer payouts

S.no	. Originator name	Transaction Name	Asset class	Structure	Payout month	MPS	Balance Tenure	Pool Amortisation	CCR	3 month average MCR	Cumulative Prepayments	0+ overdues		180+ dpd	collateral	as a % of	Subordination as % of future payouts	TCR	тсс	Rating/Credit opinion
		Ithaca CV Trust Jun 2022	CV (82%), PV (11%), CE (6%), Tractor (1%)	TITP - PTCs	Dec- 22	3	43	11.0%	98.2%	98.2%	2.2%	0.2%	0.0%	0.0%	0.0%	25.1%	8.9%	68.8%	Not relevant	CRISIL AAA (SO) - PTCs
		Sansar Trust November 2019 II	CV (64%), PV (30%), CE (6%)	TITP - Series A PTCs	Dec- 22	36	24	91.2%	97.0%	98.6%	46.4%	4.8%	5.0%	4.2%	0.0%	Fully covered	18.4%	0.0%	Above 20 times	CRISIL AAA (SO) - Series A PTCs; CRISIL BBB+ (SO) Equivalent - Second loss facility
		STFC UCO June 2020	CV (47%), PV (46%), CE (4%), Tractors (3%)	TITP - Acquirer payouts	Dec- 22	29	43	79.8%	96.8%	94.5%	39.3%	2.0%	2.0%	1.2%	0.0%	43.6%	7.6%	52.4%	13.7	CRISIL AA (SO) - Equivalent - Acquirer payouts
		Sansar Trust December 2020	CV (79%), Tractors (15%), PV (6%)	TIUP - Series A1 PTCs, TIUP - Series A2 PTCs	Dec- 22	24	31	78.7%	99.7%	97.6%	11.2%	0.1%	0.2%	0.1%	0.0%	47.4%	43.8%	36.6%	Above 20 times	CRISIL AAA (SO) - Series A1 PTCs; CRISIL A (SO) - Series A2 PTCs; CRISIL BBB+ (SO) Equivalent - Second loss facility
5	Shriram Finance Limited	Sansar Trust Feb 2021 II	CV (82%), PV (12%), CE (6%)	TITP - Series A PTCs	Dec- 22	21	39	60.5%	98.2%	101.5%	20.3%	1.5%	2.6%	0.9%	0.0%	21.6%	6.8%	73.4%	Above 20 times	CRISIL AAA (SO) - Series A1 PTCs; CRISIL A (SO) Equivalent - Second loss facility
	Finance Limited	Sansar Trust Feb 2021 III	CV (79%), Tractors (10%), PV (10%), CE (1%)	TIUP - Series A1 PTCs, TIUP - Series A2 PTCs	Dec- 22	21	35	59.7%	98.3%	101.8%	14.4%	1.3%	2.9%	0.4%	0.0%	21.4%	22.5%	64.2%	Above 20 times	CRISIL AAA (SO) - Series A1 PTCs; CRISIL A (SO) - Series A2 PTCs; CRISIL BBB+ (SO) Equivalent - Second loss facility
		Sansar Trust Mar 2021 II	CV (63%), PV (21%), CE (16%)	TITP - Series A PTCs	Dec- 22	20	34	82.4%	97.0%	101.9%	40.3%	2.4%	3.2%	1.7%	0.0%	58.3%	8.5%	38.5%	18.2	CRISIL AAA (SO) - Series A PTCs; CRISIL BBB+ (SO) Equivalent - Second loss facility
		Sansar Trust March 2021 III	PV (52%), CV (33%), Tractors (10%), CE (5%)	TITP - Series A PTCs	Dec- 22	20	40	79.6%	99.2%	96.7%	42.4%	1.5%	2.2%	1.2%	0.0%	45.9%	12.9%	48.0%	Above 20 times	CRISIL AAA (SO) - Series A1 PTCs; CRISIL A (SO) Equivalent - Second loss facility



S.no.	Originator name	Transaction Name	Asset class	Structure	Payout month	MPS	Balance Tenure	Pool Amortisation	CCR		Cumulative Prepayments	0+ overdues	90+ dpd		Credit collateral utilization	 as a % of	Subordination as % of future payouts	TCR	тсс	Rating/Credit opinion
		Sansar Trust Mar 2021 IV	Tractors (51%), CV (48), CE (1%)	TITP - Series A PTCs	Dec- 22	20	40	81.2%	98.0%	96.9%	46.5%	1.6%	2.5%	1.3%	0.0%	61.0%	12.5%	34.6%	Above 20 times	CRISIL AAA (SO) - Series A PTCs; CRISIL BBB+ (SO) Equivalent - Second loss facility
		Sansar Trust May 2021	CV (56%), Tractor (43%), CE (1%)	TIUP - Series A1 PTCs, TIUP - Series A2 PTCs	Dec- 22	18	42	52.5%	97.8%	101.6%	13.4%	1.4%	3.6%	0.3%	0.0%	30.6%	22.5%	56.6%	Above 20 times	CRISIL AAA (SO)- Series A1 PTCs; CRISIL A (SO)- Series A2 PTCs; CRISIL BBB+ (SO) Equivalent- Second Loss Faciliity
		Sansar Trust Sep 2021	Tractor (51%), CV (37%), PV (7%), CE (5%)	TIUP - Series A1 PTCs, TIUP - Series A2 PTCs	Dec- 22	15	43	48.3%	97.1%	99.7%	12.4%	1.7%	1.7%	0.4%	0.0%	14.5%	22.9%	69.5%	Above 20 times	CRISIL AAA (SO)- Series A1 PTCs; CRISIL A (SO)- Series A2 PTCs; CRISIL BBB+ (SO) Equivalent- Second Loss Faciliity
		Sansar Trust Sep 2021 II	CV (48%), PV (48%), CE (4%)	TITP - Series A1 (a),(b),(c),(d),(e),(f): TIUP - Series A2 PTCs	Dec- 22	15	33	59.6%	98.3%	100.0%	9.8%	1.1%	1.6%	0.1%	0.0%	23.9%	11.1%	68.5%	Above 20 times	CRISIL A1+ (SO)- Series A1 (a), (b), (c), (d) PTCs CRISIL AAA (SO)- Series A1 (e), (f) PTCs; CRISIL A (SO)- Series A2 PTCs; CRISIL BBB+ (SO) Equivalent- Second Loss Facility
		Sansar Trust Sep 2021 IV	CV (49%), Tractor (45%), CE (6%),	TITP - Series A PTCs	Dec- 22	14	46	58.2%	97.4%	92.3%	39.8%	1.2%	1.1%	0.6%	0.0%	33.5%	42.0%	46.9%		CRISIL AAA (SO) - Series A1 PTCs; CRISIL A (SO) Equivalent - Second loss facility
		Sansar Trust Sep 2021 V	CV (56%), PV (30%), Tractor (7%), CE (7%)	TIUP - Series A1 PTCs, RIUP - Series A2 PTCs	Dec- 22	14	46	55.0%	96.1%	101.5%	36.2%	1.6%	2.0%	0.1%	0.0%	6.8%	86.1%	50.1%	Not relevant	CRISIL AAA (S0)- Series A1 PTCs; CRISIL B (S0)- Series A2 PTCs
		Sansar Trust Sep 2021 VII	CV (46%), PV (39%), CE (15%)	TITP - Series A PTCs	Dec- 22	14	46	56.6%	97.4%	94.5%	30.0%	1.2%	2.3%	1.0%	0.0%	17.8%	14.0%	72.1%	19.9	CRISIL AAA (SO) - Series A1 PTCs; CRISIL A (SO)

S.ne	o. Originator name	Transaction Name	Asset class	Structure	Payout month	MPS	Balance Tenure	Pool Amortisation	CCR	3 month average MCR	Cumulative Prepayments		90+ dpd	ı	Credit collateral utilization	Liquidity facility utilisation	as a % of	Subordination as % of future payouts		тсс	Rating/Credit opinion
																					Equivalent - Second loss facility
		Sansar Trust Nov 2021	CV (65%), PV (20%), CE (15%)	TITP - Series A PTCs	Dec- 22	12	48	45.7%	96.8%	94.0%	21.1%	1.4%	2.2%	0.9%	0.0%		15.1%	14.0%	74.4%		CRISIL AAA (SO) - Series A1 PTCs; CRISIL A (SO) Equivalent - Second loss facility
		Sansar Trust Dec 2021 III	CV (71%), PV (28%), CE (1%)	TIUP - Series A1 PTCs	Dec- 22	12	28	42.1%	97.4%	100.4%	8.7%	1.2%	1.2%	0.4%	0.0%		10.9%	45.1%	61.4%	Above 20 times	CRISIL AAA(SO) - Series A1 PTCs
		Sansar Trust January 2022	CV (69%), PV (31%)	TIUP - Series A1 PTCs	Dec- 22	11	43	47.1%	96.7%	100.6%	14.3%	1.5%	1.1%	0.6%	0.0%		12.4%	54.2%	56.8%	Above 20 times	CRISIL AAA(SO) - Series A1 PTCs
		Sansar Trust May 2022	PV (51%), , CV (41%), CE (8%)	TITP - Series A1 PTCs, TITP - Series A2 PTCs	Dec- 22	6	66	22.5%	94.9%	93.4%	8.6%	1.4%	1.2%	0.0%	0.0%		15.6%	26.2%	66.8%	Not relevant	CRISIL AAA(SO) - Series A1 PTCs; CRISIL AAA(SO) - Series A2 PTCs
		Sansar Trust August 2022	CV (69%), PV (31%)	TIUP - Series A1 PTCs	Dec- 22	4	38	15.6%	97.1%	98.6%	2.2%	0.6%	0.0%	0.0%	0.0%		6.5%	32.6%	70.5%	Not relevant	CRISIL AAA(SO) - Series A1 PTCs
		Sansar Trust Aug 2022 IV	CV (58%), PV (24%), CE (11%) Tractor (7%)	TITP - Series A1 PTCs	Dec- 22	2	58	9.2%	96.7%	-	3.5%	0.3%	0.0%	0.0%	0.0%		9.8%	11.7%	80.8%		CRISIL AAA (SO) - Series A1 PTCs; CRISIL A (SO) Equivalent - Second loss facility
		Viola 09 2020	CV (8%), Tractor (40%), PV (52%)	TITP - 92% proportionate pass through- Series A1 PTCs	Oct-22	25	27	90.6%	99.2%	100.2%	16.3%	0.8%	0.6%	0.6%	0.0%		Fully covered	Fully covered	0.0%	Above 20 times	Withdrawn
6	SK Finance Ltd	Bharat 06 2022	CV (53%), PV (45%), Tractor (2%)	TITP - Series A1(a) PTCs; TITP - Series A1(b) PTCs	Dec-	6	47	24.5%	98.6%	98.5%	8.6%	0.4%	0.2%	0.0%	0.0%		5.0%	35.2%	70.2%	Not relevant	CRISIL AA+ (SO) - Series A1(a) PTCs CRISIL AA (SO) - Series A1(b) PTCs
		Brahma 08 2022	CV (74%), PV (26%)	TIUP - Series A1 PTCs	Dec- 22	4	49	21.5%	97.4%	97.8%	6.0%	0.6%	0.1%	0.0%	0.0%		4.2%	35.9%	70.5%	Not relevant	CRISIL AAA(SO)- Series A1 PTCs
		VINAYAK 11 2022	CV (50%), PV (28%), Tractor (22%)	TIUP - Series A PTCs	Dec- 22	1	52	1.1%	68.0%	-	0.7%	0.3%	0.0%	0.0%	0.0%		3.1%	29.6%	74.8%	Not relevant	CRISIL AA+ (SO) - Series A PTCs

Ratings

CRISIL Ratings Limited (A subsidiary of CRISIL Limited)



S.no.	Originator name	Transaction Name	Asset class	Structure	Payout month	MPS	Balance Tenure	Pool Amortisation	CCR	3 month average MCR	Cumulative Prepayments	0+ overdues	90+ dpd	180+ dpd			Subordination as % of future payouts		тсс	Rating/Credit opinion
7	SREI Equipment Finance Pvt Ltd	IIALRT-I Trust	IT (64%), Healthcare(14%) & CE (22%)	TIUP- Series A PTCs	Dec- 22	41	13	95.8%	NA	NA	NA	NA	NA	NA	0.0%	Fully Covered	0.0%	0.0%	Not relevant	CRISIL B+ (SO) Issuer not cooperating/Watch with Negative Implications- Series A PTCs
		SHRI TRUST AD 2020	CV (89%), Tractor (11%)	TIUP- Series A PTCs	Dec- 22	33	21	83.3%	98.8%	101.9%	11.4%	1.1%	1.2%	0.8%	0.0%	36.3%	15.3%	55.3%	17.8	CRISIL AAA (SO)- Series A PTCs
8	Sundaram Finance Limited	SHRI Trust Al 2022	CV (66%), CE (25%), Tractor (9%)	TIUP- Series A PTCs	Dec- 22	8	55	35.3%	97.8%	100.0%	3.9%	0.8%	0.8%	0.2%	0.0%	10.6%	6.0%	84.4%	Above 20 times	CRISIL AAA (SO)- Series A PTCs
		SHRI Trust AK 2023	CV (66%), CE (34%)	TITP - Series A PTCs	Dec- 22	2	52	7.6%	98.5%	-	0.4%	0.1%	0.0%	0.0%	0.0%	7.8%	2.8%	89.7%	Not relevant	CRISIL AAA (SO) - Series A PTCs
9	Tata Motors Finance Ltd	INDIAN RECEIVABLE TRUST JUNE19 B	PV (65%), CV (35%)	TITP- Series A PTCs	Dec- 22	42	12	89.3%	95.8%	98.4%	13.4%	1.2%	1.7%	1.4%	0.0%	Fully Covered	23.5%	0.0%	Above 20 times	Withdrawn

Two-wheeler loan pools

S.no.	Originator name	Transaction Name	Asset class	Structure	Payout month	MPS	Balance Tenure	Pool Amortisation	CCR	3 month average MCR	Cumulative Prepayments	0+ overdues	90+ dpd	dnd	Credit collateral utilization	facility	as a % of	Subordination as % of future payouts		тсс	Rating/Credit opinion
		Northern Arc 2021 2W Borphukan	TW (100%)	TIUP - Series A1 PTCs; TIUP - Series A2 PTCs	Dec- 22	18	12	85.7%	98.0%	96.9%	4.4%	1.3%	0.0%	0.0%	0.0%	-	Fully Covered	Fully Covered	0.0%	Not relevant	Withdrawn
		Spartacus 2W 2021	TW (100%)	TIUP - Series A1 PTCs	Dec- 22	17	13	78.6%	99.0%	99.4%	4.0%	1.0%	0.0%	0.0%	0.0%	-	86.0%	Fully Covered	6.8%	Not relevant	CRISIL A+(S0) - Series A1 PTCs
		Hercules TW 2021	TW (100%)	TIUP - Series A1 PTCs	Dec- 22	14	7	61.9%	98.2%	98.7%	3.7%	1.4%	0.0%	0.0%	0.0%	-	34.4%	46.1%	44.9%	Not relevant	CRISIL A+(S0) - Series A1 PTCs
		Kratos 2W 2022	TW (100%)	TIUP - Series A1 SNs	Dec- 22	10	11	56.6%	98.6%	99.4%	2.4%	0.9%	0.0%	0.0%	0.0%	-	29.1%	36.8%	51.8%	Not relevant	CRISIL A+(S0) - Series A1 SNs
1	Manba Finance	ADELA 2W 2022	TW (100%)	TIUP - Series A1 SNs	Dec- 22	7	23	33.0%	98.7%	99.1%	0.9%	0.6%	0.0%	0.0%	0.0%	-	16.7%	27.7%	65.3%	Not relevant	CRISIL A+(S0) - Series A1 SNs
'	Limited	ROBUSTUS 2W 2022	TW (100%)	TIUP - Series A1 SNs	Dec- 22	5	24	24.6%	98.7%	97.8%	1.1%	0.4%	0.0%	0.0%	0.0%	-	14.3%	26.3%	67.9%	Not relevant	CRISIL A+(S0) - Series A1 SNs
		Stella 2W 2022	TW (100%)	TIUP - Series A1 SNs	Dec- 22	4	26	21.3%	99.0%	99.2%	0.7%	0.3%	0.0%	0.0%	0.0%	-	13.6%	23.9%	69.7%	Not relevant	CRISIL A+(S0) - Series A1 SNs
		INVICTUS 2W 2022	TW (100%)	TIUP - Series A1 SNs	Dec- 22	3	27	14.5%	100.0%	100.0%	0.1%	0.0%	0.0%	0.0%	0.0%	-	12.3%	23.2%	71.2%	Not relevant	CRISIL A+ (S0) - Series A1 SNs
		Felix 2W 2022	TW (100%)	TIUP - Series A1 SNs	Dec- 22	2	26	11.3%	97.3%	-	0.6%	0.4%	0.0%	0.0%	11.6%	-	8.2%	22.6%	74.8%	Not relevant	CRISIL A+ (S0) - Series A1 SNs
		Meliora 2W 2022	TW (100%)	TIUP - Series A1(a) PTCs; TIUP - Series A1(b) PTCs	Dec- 22	2	27	10.5%	98.1%	-	0.4%	0.3%	0.0%	0.0%	0.0%	-	6.0%	34.0%	74.1%	Not relevant	CRISIL A+ (S0) - Series A1(a) PTCs; CRISIL A (S0) - Series A1(b) PTCs
2	Muthoot Capital Services	Jude 08 2021	TW (100%)	TIUP - Series A1 (a) PTCs; TIUP- Series A1 (b) PTCs TIUP - Series A2 PTCs	Dec- 22	15	13	84.4%	98.3%	98.4%	3.6%	1.6%	0.9%	0.5%	0.0%	-	Fully Covered	Fully Covered	0.0%	Above 20 times	CRISIL AAA (SO) - Series A1(a) PTCs, CRISIL AA+ (SO) - Series A1(b), CRISIL A+ (SO) to Series A2
	Ltd.	Lauren 03 2022	TW (100%)	TIUP - Series A1 PTCs; TIUP - Series A2 PTCs	Dec- 22	9	32	55.0%	97.9%	98.1%	2.7%	1.3%	0.5%	0.1%	0.0%	-	19.9%	33.6%	60.0%	Above 20 times	CRISIL AA (SO) - Series A1 PTCs, CRISIL A+ (SO) - Series A2 PTCs



S.no	Originator name	Transaction Name	Asset class	Structure	Payout month	MPS	Balance Tenure	Pool Amortisation	CCR	3 month average MCR	Cumulative Prepayments	0+ overdues	90+ dpd		collateral		as a % of	Subordination as % of future payouts	TCR	тсс	Rating/Credit opinion
		Aarush 03 2022	TW (100%)	TITP -Series A PTCs	Dec- 22	9	20	54.3%	98.6%	98.3%	2.6%	0.9%	0.4%	0.1%	0.0%	-	30.6%	8.2%	64.2%	Above 20 times	CRISIL AA- (SO) - Series A PTCs
		Nimbus 2022 2W Moon Knight	TW (100%)	TIUP -Series A1 PTCs	Dec- 22	6	36	34.7%	97.4%	97.2%	2.3%	1.1%	0.2%	0.0%	0.0%	-	10.5%	38.8%	64.4%	Not relevant	CRISIL AA (S0) - Series A1 PTCs
		Indigo 005	TW (100%)	TIUP -Series A1 PTCs	Dec- 22	6	34	33.5%	98.5%	98.5%	2.2%	0.6%	0.1%	0.0%	0.0%	-	10.7%	38.1%	64.7%	Not relevant	CRISIL AA+ (S0) - Series A1 PTCs
		Nimbus 2022 2W Arrowtown	TW (100%)	TIUP -Series A1 PTCs	Dec- 22	4	31	38.2%	98.2%	98.5%	24.5%	0.4%	0.0%	0.0%	0.0%	-	11.3%	43.6%	61.7%	Not relevant	CRISIL AA (SO) - Series A1 PTCs
		Plutus 09	TW (100%)	TIUP - Series A1 PTCs; TIUP - Series A2 PTCs	Dec- 22	2	39	13.2%	98.4%	-	0.9%	0.3%	0.0%	0.0%	0.0%	-	9.1%	24.1%	73.3%	Not relevant	CRISIL AA (S0) - Series A1 PTCs; CRISIL A+ (S0) - Series A2 PTCs
		Mobil Trust Series 23	TW (100%)	TIUP -Series A PTCs	Dec- 22	17	12	85.0%	99.6%	100.6%	5.0%	0.4%	0.0%	0.0%	0.0%	-	Fully Covered	4.7%	0.0%	Not relevant	Withdrawn
3	Shriram Finance Limited	Mobil Trust Series 26	TW (100%)	TITP -Series A PTCs	Dec- 22	12	17	70.7%	99.4%	101.2%	3.6%	0.5%	0.0%	0.0%	0.0%	-	51.9%	6.0%	45.4%	Not relevant	CRISIL AAA(SO) - Series A PTCs
		Mobil Trust Series 27	TW (100%)	TITP -Series A PTCs	Dec- 22	12	15	76.5%	99.3%	101.8%	4.2%	0.4%	0.0%	0.0%	0.0%	-	71.1%	20.1%	24.1%	Not relevant	Withdrawn
		Zen Trust Oct 21	TW (100%)	TIUP - Series A1 SNs	Dec- 22	14	16	86.1%	97.3%	97.2%	2.8%	2.2%	1.4%	0.9%	0.0%	-	Fully Covered	Fully Covered	0.0%	Above 20 times	CRISIL A (SO) - Series A1 SNs
4	WheelsEMI Private Limited	Zen Trust Feb 22	TW (100%)	TIUP - Series A1 SNs	Dec- 22	10	20	60.2%	96.7%	97.0%	1.4%	1.9%	1.2%	0.5%	0.0%	-	29.7%	30.4%	53.9%	Above 20 times	CRISIL A (SO) - Series A1 SNs
		Zen Trust Apr 22	TW (100%)	TIUP - Series A1 SNs	Dec- 22	8	22	48.9%	97.3%	97.1%	1.2%	1.5%	1.0%	0.4%	0.0%	-	63.0%	27.6%	29.0%	Above 20 times	CRISIL A (SO) - Series A1 SNs

Microfinance loan pools

S.no	. Originator name	Transaction Name	Asset class	Structure	Payout month	MPS	Balance Tenure	Pool Amortisation	CCR	3 month average MCR	Cumulative Prepayments	0+ overdues		180+ dpd	collateral	facility	as a % of	Subordination as % of future payouts		тсс	Rating/Credit opinion
1	Avanti Finance Private Limited	Seal 09 2022	MFI (100%)	TIUP - Series A1 PTCs	Dec- 22	3	18	30.2%	94.8%	94.8%	2.7%	1.8%	0.0%	0.0%	0.0%	-	8.1%	30.4%	70.5%	Not relevant	CRISIL A- (SO) - Series A1 PTCs
		Marvel Trust 2021	MFI (100%)	TITP - Series A1 PTCs	Dec- 22	16	5	87.3%	99.0%	98.3%	16.7%	0.8%	0.9%	0.7%	0.0%	-	Fully Covered	Fully Covered	0.0%	Above 20 times	Withdrawn
		Starlord December 2021	MFI (100%)	TIUP - Series A1 PTCs	Dec- 22	12	10	66.5%	99.0%	98.6%	13.8%	0.6%	0.7%	0.2%	0.0%	-	66.5%	Fully Covered	16.7%	Not relevant	Withdrawn
2	Muthoot Microfin	Nimbus 2022 MFI LEO	MFI (100%)	TIUP - Series A1 PTCs	Dec- 22	4	17	22.4%	99.6%	99.6%	0.4%	0.1%	0.0%	0.0%	0.0%	-	14.5%	28.0%	66.8%		CRISIL AAA (SO) - Series A1 PTCs
		Antenna Trust 08 2022	MFI (100%)	TIUP - Series A1 PTCs	Dec- 22	3	18	17.1%	99.5%	99.5%	0.0%	0.1%	0.0%	0.0%	0.0%	-	9.8%	27.0%	71.0%		CRISIL AA (SO) - Series A1 PTCs
		Kepler Trust 11 2022	MFI (100%)	TIUP - Series A1 PTCs	Dec- 22	1	18	8.4%	99.7%	-	2.2%	0.0%	0.0%	0.0%	0.0%	-	11.3%	24.2%	71.4%	Not relevant	CRISIL AA (SO) - Series A1 PTCs

Ratings

CRISIL Ratings Limited (A subsidiary of CRISIL Limited)



SME loan pools

S.no	Originator name	Transaction Name	Asset class	Structure	Payout month	MPS	Balance Tenure	Pool Amortisation	CCR	3 month average MCR	Cumulative Prepayments	0+ overdues		180+ dpd	Credit collateral utilization	facility	as a % of	Subordination as % of future payouts		тсс	Rating/Credit opinion
		Credavenue Conor 06 2021	SME (100%)	TIUP - Series A1 PTCs	Dec- 22	18	18	76.0%	96.4%	90.5%	15.2%	3.1%	4.3%	3.3%	3.1%	-	56.0%	Fully Covered	16.8%	16.9	Withdrawn
	Digikredit Finance Pvt.	Northern Arc 2021 SBL Cecilia	SME (100%)	TIUP - Series A1 PTCs; TIUP - Series A2 PTCs	Dec- 22	17	18	71.0%	97.0%	91.5%	10.4%	3.9%	6.5%	3.3%	4.5%	-	24.3%	32.8%	57.0%	9.4	CRISIL BBB (SO) - Series A1 PTCs CRISIL BBB (SO) - Series A2 PTCs
1	Ltd.	Esteban 09 2021	SME (100%)	TIUP - Series A1 PTCs	Dec- 22	15	24	58.0%	95.3%	89.6%	10.6%	3.3%	6.5%	6.0%	11.4%	-	9.5%	31.0%	69.1%	5.8	CRISIL BBB (SO) - Series A1 PTCs
		Garrison 01 2022	SME (100%)	TIUP - Series A1 PTCs	Dec- 22	10	36	45.0%	96.9%	94.0%	6.3%	1.7%	3.5%	1.5%	14.9%	-	6.5%	24.6%	75.0%	17.5	CRISIL BBB (SO) - Series A1 PTCs
		Nimbus 2022 UBL Senorita	SME (100%)	TIUP - Series A1 PTCs	Dec- 22	8	21	38.6%	97.7%	93.8%	7.1%	1.0%	0.7%	0.3%	12.4%	-	8.0%	34.5%	68.4%	Above 20 times	CRISIL BBB (SO) - Series A1 PTCs
		UBL Trust 13	SME (100%)	TIUP - Series A1 PTC	Dec- 22	7	23	35.3%	99.0%	98.2%	3.5%	0.4%	0.5%	0.0%	0.0%	-	10.8%	28.1%	69.6%	Not relevant	CRISIL AA- (SO) - Series A1 PTC
2	ECL Finance Limited	UBL Trust 14	SME (100%)	TIUP - Series A1 PTCs	Dec- 22	3	26	19.8%	99.1%	99.0%	2.5%	0.2%	0.7%	0.0%	0.0%	-	12.3%	32.2%	66.3%	Not relevant	CRISIL AA- (SO) - Series A1 PTCs
	Five-Star Business	FSBF PCG DA MAR 2020 I	SME(100%)	TIUP - Acquirer Payout	Dec- 22	32	39	59.1%	97.5%	100.3%	41.0%	1.6%	1.5%	0.9%	0.0%	-	20.1%	Fully Covered	38.0%	Above 20 times	CRISIL AA(SO) Equivalent - Acquirer Payout
3	Finance Limited	FSBF PCG DA MAR 2020 II	SME(100%)	TIUP - Acquirer Payout	Dec- 22	30	47	67.4%	96.1%	100.2%	43.2%	1.4%	1.1%	0.8%	0.0%	-	60.5%	74.6%	22.6%	Above 20 times	CRISIL AA-(SO) Equivalent - Acquirer Payout
4	Riviera Investors Private Limited	Northern Arc 2021 SBL Goku	SME (100%)	TIUP - Series A1 PTCs; TIUP - Series A2 PTCs	Dec- 22	16	14	85.2%	95.8%	92.1%	19.9%	2.5%	4.8%	4.3%	0.0%	-	Fully Covered	Fully Covered	0.0%	6.9	Withdrawn

S.n	. Originator name	Transaction Name	Asset class	Structure	Payout month	MPS	Balance Tenure	Pool Amortisation	CCR	3 month average MCR	Cumulative Prepayments		90+ dpd	dod	collatoral	facility	as a % of	Subordination as % of future payouts		тсс	Rating/Credit opinion
		Northern Arc 2021 SBL Frieza	SME (100%)	TIUP - Series A1 PTCs	Nov- 22	16	14	87.1%	94.0%	88.8%	21.6%	4.3%	8.7%	7.6%	0.0%	-	Fully covered	Fully covered	0.0%	3.8	Withdrawn
		Northern Arc 2021 SBL Bulma	SME (100%)	TIUP - Series A1 PTCs	Oct-22	16	14	81.3%	95.6%	91.6%	20.3%	3.4%	5.5%	5.1%	0.0%	-	Fully covered	Fully covered	0.0%	8.7	Withdrawn
		Iris July 2022	SME (100%)	TIUP - Series A1 PTCs	Dec- 22	5	24	18.4%	97.8%	97.7%	1.6%	0.5%	0.4%	0.0%	0.0%	-	9.0%	22.8%	74.1%	Not relevant	CRISIL A (SO) - Series A1 PTCs
5		Nimbus 2022 UBL Libra	SME (100%)	TIUP - Series A PTCs	Dec- 22	5	24	24.2%	97.3%	97.5%	6.8%	0.7%	1.0%	0.0%	0.0%	-	13.0%	18.6%	73.3%	Not relevant	CRISIL A+ (S0) - Series A PTCs
5	Ugro Capital Limited	LEO AUGUST 2022	SME (100%)	TIUP - Series A1 PTCs	Dec- 22	4	23	23.1%	98.5%	98.5%	5.1%	0.4%	0.2%	0.0%	0.0%	-	10.9%	28.2%	69.5%	Not relevant	CRISIL A (SO) - Series A1 PTCs
		AIRAWAT August 2022	SME (100%)	TIUP - Series A1 PTCs	Dec- 22	4	35	16.9%	98.2%	97.8%	3.7%	0.4%	0.0%	0.0%	0.0%	-	9.5%	30.3%	69.5%	Not relevant	CRISIL AA- (SO) - Series A1 PTCs
6	Veritas Finance Pvt ltd	Indigo 009	SME (100%)	TIUP - Series A1(a) PTCs; TIUP - Series A1(b) PTCs	Dec- 22	3	51	9.3%	99.7%	99.7%	3.0%	0.0%	0.0%	0.0%	0.0%	-	5.1%	30.8%	72.6%	Not relevant	CRISIL AAA (SO) - Series A1(a) PTCs; CRISIL AA (SO) - Series A1(b) PTCs



Other loan pools

S.no.	Originator name	Transaction Name	Asset class	Structure	Payout month	MPS	Balance Tenure	Pool Amortisation	CCR	3 month average MCR	Cumulative Prepayments	0+ overdues	1	180+ dpd	Credit collateral utilization	Liquidity facility utilisation	as a % of	Subordination as % of future payouts	TCR	тсс	Rating/Credit opinion
1	Auxilo Finserve Private Limited	EL FIN 012023	EL (100%)	TITP - Series A1 PTCs (94% promised)	Dec-22	6	114	24.4%	99.7%	99.4%	16.1%	0.0%	0.0%	0.0%	0.0%	-	10.8%	32.8%	67.2%	Not relevant	CRISIL AA (SO) - Series A1 SNs
		Vivriti Victor 002 2018	EL (100%)	TIUP - Series A1 PTCs; TIUP - Series A2 PTCs	Dec-22	58	83	85.6%	99.6%	101.2%	51.9%	0.2%	0.3%	0.3%	0.0%	-	53.3%	Fully Covered	20.3%	Above 20 times	CRISIL AA+ (SO)- Series A1 PTCs, CRISIL AA (SO)- Series A2 PTCs
		Vivriti Uxie 12 2018	EL (100%)	TIUP - Series A1 PTCs; TIUP - Series A2 PTCs	Dec-22	48	54	81.2%	99.2%	97.5%	49.3%	0.2%	0.3%	0.1%	0.0%	-	33.3%	97.2%	33.8%	Above 20 times	CRISIL AA+ (SO)- Series A1 PTCs, CRISIL AA (SO)- Series A2 PTCs
2	Avanse Financial	Vivriti Toronto 12 2019	EL (100%)	TIUP -Series A1 PTCs	Dec-22	36	93	55.9%	99.3%	98.7%	41.0%	0.2%	0.6%	0.6%	0.0%	-	15.4%	Fully Covered	34.2%	Above 20 times	CRISIL AA+ (SO)- Series A1 PTCs
	Services Ltd	Columbia Nov 21	EL (100%)	TIUP - Series A1 PTCs; TIUP - Series A2 PTCs	Dec-22	13	83	36.4%	100.0%	100.0%	24.1%	0.0%	0.0%	0.0%	0.0%	-	4.3%	27.2%	75.3%	Not relevant	CRISIL AA (SO) - Series A1 PTCs; CRISIL AA- (SO) - Series A2 PTCs
		Nalanda Jan 2022	EL (100%)	TIUP - Series A PTCs ; TIUP - Series B PTCs	Dec-22	12	108	32.5%	99.8%	99.8%	21.8%	0.0%	0.2%	0.0%	0.0%	-	4.8%	59.8%	59.6%	Above 20 times	CRISIL AA (S0) - Series A PTCs; CRISIL AA- (S0) - Series B PTCs
		Takshila May 2022	EL (100%)	TITP - Series A1 PTCs	Dec-22	7	113	26.8%	99.7%	99.4%	21.4%	0.0%	0.3%	0.0%	0.0%	-	6.6%	45.0%	64.5%	Not relevant	CRISIL AA (SO) - Series A1 SNs
		Nova Trust 2021	IT Equipment (75%), Tipper Trucks (25%)	TIUP-Series A1 PTCs	Dec-22	16	14	71.5%	100.0%	100.0%	0.0%	0.0%	0.0%	0.0%	0.0%	-	33.1%	60.6%	41.7%	Not relevant	CRISIL AA(SO) - Series A1 PTCs
3	Capsave	Nova Trust 2	IT Equipment (60%), Furniture (24%), Plants and machineries (8%), Others (8%)	TITP-Series A1 PTCs	Dec-22	13	17	49.5%	100.0%	100.0%	0.0%	0.0%	0.0%	0.0%	0.0%	-	14.9%	29.3%	65.8%	Not relevant	CRISIL AA- (S0) - Series A1 PTCs
	IIFL	Shining Metal Trust II	GL (100%)	TIUP - Series A PTCs	Nov-22	15	12	77.5%	100.0%	136.9%	71.0%	0.0%	0.0%	0.0%	0.0%	-	Fully covered	Fully covered	0.0%	Not relevant	Withdrawn
4	Finance Limited	Shining Metal Trust	GL (100%)	TIUP - Series A PTCs	Oct-22	52	55	74.9%	99.9%	99.1%	74.2%	0.0%	0.0%	0.0%	0.0%	-	87.2%	Fully covered	4.0%	Not relevant	Withdrawn

S.no.	Originator name	Transaction Name	Asset class	Structure	Payout month	MPS	Balance Tenure	Pool Amortisation	CCR	3 month average MCR	Cumulative Prepayments	0+ overdues	90+ dpd		Credit collateral utilization		as a % of	Subordination as % of future payouts	TCR	тсс	Rating/Credit opinion
		September 2021																			
5	KrazyBee Services Private Limited	Nimbus 2022 PL Ayra	PL (100%)	TIUP - Series A1 PTCs	Dec-22	2	18	39.1%	90.2%	90.2%	16.8%	2.5%	0.0%	0.0%	0.0%	-	18.8%	22.7%	66.2%	Not relevant	CRISIL A- (SO) - Series A1 PTCs
6	Poonawalla Fincorp Limited	MFL Securitisation Trust XCVIII	Car lease receivables (100%)	TITP - Series A1 PTCs; RITP - Series A2 PTCs	Dec-22	21	32	81.5%	99.7%	96.3%	13.5%	0.2%	0.0%	0.0%	0.1%	-	53.3%	10.0%	42.5%	Not relevant	CRISIL AA+ (SO) - Series A1 PTCs, CRISIL AA+ (SO) - Series A2 PTCs, CRISIL BBB (SO) Equivalent - Second loss facility
7	Sarvagram Fincare Private Limited	Nimbus 2022 SBL Escolha	Secured business loans (22%), secured farm loans (27%), housing loans (19%), personal loans (15%), unsecured business loans (13%), secured personal loans (4%)	TIUP - Series A1 PTCs	Dec-22	7	91	26.2%	99.7%	99.9%	9.7%	0.1%	0.0%	0.0%	0.0%	-	9.0%	70.4%	53.4%	Not relevant	CRISIL A- (SO) - Series A1 PTCs
		PIRG SDI 1 Trust	Operating lease (100%)	TITP - Series 1 Senior Tranche PTCs	Dec-22	3	33	5.9%	100.0%	100.0%	0.0%	0.0%	0.0%	0.0%	0.0%	-	15.6%	0.1%	84.3%	Not relevant	CRISIL BB (SO) - Series 1 Senior Tranche PTCs
8	Vriksh Advisors Pvt. Ltd.	PIRG SDI 2 Trust	Operating lease (100%)	TITP - Series 1 Senior Tranche PTCs	Dec-22	2	34	3.9%	100.0%	-	0.0%	0.0%	0.0%	0.0%	0.0%	-	15.0%	0.3%	84.8%	Not relevant	CRISIL BB (SO) - Series 1 Senior Tranche PTCs
		PIRG SDI 3 Trust	Operating lease (100%)	TITP - Series 1 PTCs	Dec-22	1	35	2.3%	100.0%	-	0.0%	0.0%	0.0%	0.0%	0.0%	-	13.3%	0.0%	86.7%	Not relevant	CRISIL BBB (S0) - Series 1 PTCs



Mortgage backed securities (MBS)

S.no	Originator name	Transaction Name	Asset class	Structure	Payout month	1 1	Weighted Avg Maturity (Months)	Average Yield	Pool Amortisation	CCR	3 month average MCR	TCE	Cumulative Prepayments	0+ overdues	ı	180+ dpd	Credit collateral utilization	Credit collateral as % of POS	Subordination as % of future payouts	TCR	Rating/credit opinion
		HL 1	HL (100%)	TITP - Acquirer Payouts	Dec- 22	36	129.2	11.3%	67.2%	99.8%	102.8%	89.9%	61.3%	0.0%	0.0%	0.0%	0.0%	64.1%	42.6%	52.0%	CRISIL AA+ (SO) Equivalent- Acquirer Payouts
		ML-5	LAP (100%)	TITP - Acquirer Payouts	Dec- 22	36	85.4	13.3%	56.8%	98.6%	98.2%	60.2%	46.9%	0.5%	1.1%	1.1%	0.0%	23.1%	38.3%	68.2%	CRISIL AAA (SO) Equivalent- Acquirer Payouts
		HL - 3	HL (100%)	TITP - Acquirer Payouts	Dec- 22	35	121.9	11.2%	71.3%	98.9%	92.8%	58.1%	62.3%	0.3%	2.5%	1.8%	0.0%	49.8%	36.2%	59.8%	CRISIL AA+ (SO) Equivalent- Acquirer Payouts
		ML - 10	LAP (100%)	TITP - Acquirer Payouts	Dec- 22	35	110.4	12.5%	49.0%	98.7%	97.8%	62.0%	42.5%	0.4%	2.2%	1.2%	0.0%	29.1%	43.5%	66.3%	CRISIL AA+ (SO) Equivalent- Acquirer Payouts
		HL 5 PSL	HL (100%)	TITP - Acquirer Payouts	Dec- 22	21	108.2	11.4%	35.6%	99.8%	99.8%	100.0%	27.7%	0.0%	0.1%	0.1%	0.0%	9.0%	29.7%	81.1%	CRISIL A+(SO) Equivalent- Acquirer Payouts
1	Edelweiss Housing Finance Limited	HL 5 NPSL	HL (100%)	TITP - Acquirer Payouts	Dec- 22	21	106.7	11.8%	57.0%	99.9%	103.3%	100.0%	46.0%	0.0%	0.0%	0.0%	0.0%	18.2%	31.4%	75.8%	CRISIL AA- (SO) Equivalent- Acquirer Payouts
		HL6	HL (100%)	TITP - Acquirer Payouts	Dec- 22	20	137.3	11.2%	49.6%	99.7%	99.6%	100.0%	44.2%	0.0%	0.0%	0.0%	0.0%	19.3%	40.4%	73.9%	CRISIL AA+ (SO) Equivalent- Acquirer Payouts
		HL Trust 10	HL (100%)	TITP - Series A SNs	Dec- 22	10	129.0	11.7%	25.9%	99.3%	98.0%	92.3%	23.3%	0.1%	0.3%	0.1%	0.0%	15.9%	47.2%	72.2%	CRISIL AAA (S0) - Series A SNs
		HL Trust 11	HL (100%)	TITP - Series A PTCs	Dec- 22	9	106.8	12.2%	14.7%	99.8%	99.8%	98.0%	11.7%	0.0%	0.0%	0.0%	0.0%	8.5%	40.3%	76.7%	CRISIL AA- (SO) - Series A PTCs
		ML Trust 7	HL (80%), LAP (20%)	TIUP - Series A1 PTCs	Dec- 22	3	140.8	12.8%	9.7%	99.6%	99.9%	98.2%	8.9%	0.0%	0.0%	0.0%	0.0%	7.7%	59.9%	72.9%	CRISIL A (SO) - Series A1 PTCs
		ML Trust 10	HL (80%), LAP (20%)	TITP - Series A1 PTCs	Dec- 22	1	136.4	12.9%	2.2%	99.5%	99.6%	99.5%	0.0%	0.0%	0.0%	0.0%	0.0%	7.2%	52.7%	75.6%	CRISIL AA- (SO) - Series A1 PTCs
2	Housing Development Finance	HDFC Assignment of	HL (100%)	TITP - Acquirer payouts	Dec- 22	133	42.9	9.5%	89.6%	99.8%	101.1%	67.6%	40.3%	0.1%	0.3%	0.2%	0.0%	52.9%	3.6%	58.1%	CRISIL AAA (SO) Equivalent -Acquirer payouts;

S.no	. Originator name	Transaction Name	Asset class	Structure	Payout month	MPS	Weighted Avg Maturity (Months)	Average Yield	Pool Amortisation	CCR	3 month average MCR	TCE	Cumulative Prepayments	0+ overdues		180+ dpd	Credit collateral utilization	Credit collateral as % of POS	Subordination as % of future payouts	ı	Rating/credit opinion
	Corporation Limited	Receviables January 2012																			CRISIL A- (SO) Equivalent -Second loss facility
		HDFC Trust 2014	HL (100%)	TITP - Series A PTCs	Dec- 22	105	43.2	9.9%	86.9%	99.8%	102.0%	69.6%	37.3%	0.2%	0.3%	0.2%	0.0%	46.0%	13.2%	56.4%	CRISIL AAA (SO) - Series A PTCs
		Aawas Trust Series III	HL (100%)	TITP - Series A PTCs	Dec- 22	207	35.1	14.3%	99.9%	99.3%	71.9%	0.4%	55.1%	0.7%	0.7%	0.7%	0.0%	Fully covered	24.9%	0.0%	CRISIL AAA (S0) - Series A PTCs
3	ICICI Bank Limited	Indian Residential MBS Trust(Series XI)	HL (100%)	TITP - Series A1 PTCs, TITP - Series A2 PTCs	Dec- 22	225	45.9	15.4%	99.7%	99.6%	87.1%	1.9%	56.1%	0.3%	0.4%	0.4%	0.0%	Fully covered	36.8%	0.0%	CRISIL AAA (SO) Equivalent - Series A1 PTCs, CRISIL AAA (SO) Equivalent - Series A2 PTCs, CRISIL AAA (SO) Equivalent - Second loss facility
4	IIFL Home Finance Limited	IIHFL PCG Sep 2019	HL (100%)	TIUP - Acquirer payouts	Dec- 22	39	44.7	12.4%	51.7%	98.2%	98.4%	61.8%	45.6%	0.4%	1.8%	1.4%	0.0%	8.3%	Fully covered	34.2%	CRISIL AA (SO) Equivalent
		Innovation Trust XXXVI Feb 20	HL (55%), LAP (45%)	TITP - Series A PTCs	Dec- 22	33	86.3	15.0%	69.8%	98.0%	100.0%	73.6%	56.6%	0.2%	0.0%	0.0%	0.0%	37.2%	41.1%	61.1%	CRISIL AA (S0) - Series A PTCs
		IBHFL HL PCG Dec 20 - NPSL	HL (100%)	TITP - Acquirer payouts	Dec- 22	23	149.6	12.6%	67.7%	100.0%	101.0%	94.1%	55.7%	0.0%	0.0%	0.0%	0.0%	63.6%	52.4%	61.6%	CRISIL AA (SO) - Acquirers payouts
		IBHFL HL PCG Dec 20	HL (100%)	TITP - Acquirer payouts	Dec- 22	23	174.6	12.2%	55.5%	99.9%	100.8%	95.2%	42.5%	0.0%	0.0%	0.0%	0.0%	16.8%	61.9%	75.0%	CRISIL AA (SO) - Acquirers payouts
5	Indiabulls Housing Finance Limited	Innovation Trust XV Dec 2016	LAP (68%), HL (32%)	TITP - Series A PTCs	Nov- 22	69	169.3	15.4%	86.6%	99.8%	100.6%	82.9%	59.0%	0.0%	0.0%	0.0%	0.0%	97.4%	Fully covered	32.9%	Withdrawn
		Innovation Trust XXVII Mar 2017	HL (46%), LAP (54%)	TITP - Series A PTCs	Nov- 22	67	176.0	15.4%	80.6%	100.0%	146.3%	100.0%	59.5%	0.1%	0.0%	0.0%	0.0%	59.1%	Fully covered	41.7%	Withdrawn
		Innovation Trust XXII Feb 15	HL (100%)	TITP - Series A PTCs	Oct-22	92	99.1	14.0%	89.1%	99.9%	99.9%	91.9%	58.8%	0.0%	0.0%	0.0%	0.0%	58.1%	51.6%	47.8%	Withdrawn
		Innovation Trust XXIV Sept 2016	LAP (100%)	TITP - Series A PTCs	Oct-22	72	192.0	18.8%	89.6%	100.0%	102.3%	79.2%	70.0%	0.0%	0.0%	0.0%	0.0%	71.5%	Fully covered	36.8%	Withdrawn



S.no	o. Originator name	Transaction Name	Asset class	Structure	Payout month	MPS	Weighted Avg Maturity (Months)	Average Yield	Pool Amortisation	CCR	3 month average MCR	TCE	Cumulative Prepayments	0+ overdues	90+ dpd	180+ dpd	Credit collateral utilization	Credit collateral as % of POS	Subordination as % of future payouts		Rating/credit opinion
		Innovation Trust XXX Nov 2018	HL (100%)	TITP - Series A PTCs	Oct-22	46	182.5	14.3%	84.0%	99.9%	100.0%	99.4%	48.2%	0.0%	0.0%	0.0%	0.0%	Fully covered	81.9%	36.8%	Withdrawn
		Innovation Trust XXX	HL (100%)	TITP - Series B PTCs	Oct-22	34	113.1	16.1%	73.0%	97.6%	101.0%	78.2%	49.8%	0.1%	0.0%	0.0%	0.0%	77.9%	Fully covered	0.9%	Withdrawn
6	Motilal Oswal Home Finance Limited	Navkar Trust 2021	HL (100%)	TITP – Series A PTCs	Dec- 22	21	112.8	14.2%	34.0%	100.0%	100.7%	98.4%	27.0%	0.0%	0.1%	0.0%	0.0%	19.4%	55.1%	67.0%	CRISIL AAA (SO) - Series A PTCs
		Nirmaan RMBS Trust - Series II - 2014	HL (100%)	TITP - Series A1 PTCs, TIUP - Series A2 PTCs	Dec- 22	106	64.2	11.1%	87.5%	99.2%	96.6%	30.6%	62.1%	0.5%	1.4%	1.3%	0.0%	56.2%	27.7%	48.1%	CRISIL AA+(S0) - Series A1 PTCs; CRISIL AA(S0) - Series A2 PTCs
	Piramal Capital	Nirmaan RMBS Trust - Series V - 2014	HL (100%)	TITP - Series A1 PTCs, TIUP - Series A2 PTCs	Dec- 22	105	NA	12.0%	87.1%	99.7%	92.8%	54.3%	65.4%	0.2%	0.6%	0.6%	0.0%	59.5%	14.0%	59.3%	CRISIL A+(SO) - Series A1 & Series A2 PTCs
7	& Housing Finance Limited	PCHFL PCG Sep 2019	HL (100%)	TITP - Acquirer Payouts	Dec- 22	38	95.4	9.9%	88.6%	99.0%	101.2%	59.1%	86.5%	0.1%	0.9%	0.3%	0.0%	Fully covered	70.0%	17.9%	CRISIL AAA (SO) Equivalent - Acquirer Payouts
		Powerplus PTC Series I	HL (89%), LAP (11%)	TITP - Series A PTCs	Dec- 22	39	35.0	10.2%	85.4%	98.9%	101.5%	67.6%	80.6%	0.1%	0.0%	0.0%	0.0%	88.8%	88.0%	12.7%	CRISIL AAA (SO) - Series A PTCs
8	Small Business Fincredit	Prime Trust March 2019	LAP (100%)	TITP - Series A PTCs	Dec- 22	45	95.5	NA	56.1%	97.9%	96.6%	49.1%	40.7%	0.8%	5.4%	5.1%	0.0%	22.8%	Fully covered	39.0%	CRISIL AAA (SO) – Series A PTCs
		Mortgage Loan Pool March 2007 - III	HL (100%)	TITP – Acquirer payouts	Dec- 22	188	43.3	12.8%	97.5%	99.6%	98.8%	15.3%	72.7%	0.2%	0.3%	0.3%	10.1%	Fully covered	36.8%	0.0%	CRISIL AAA (SO) Equivalent - Acquirer payouts; CRISIL BBB (SO) Equivalent - Second loss facility
9	Standard Chartered Bank	Mortgage Loan Pool June 2007 - V	HL (100%)	TITP – Acquirer payouts	Dec- 22	185	47.3	13.9%	97.9%	97.6%	88.9%	4.0%	75.8%	1.2%	2.1%	1.9%	11.5%	Fully covered	46.7%	0.0%	CRISIL AAA (SO) Equivalent - Acquirer payouts; CRISIL BBB (SO) Equivalent - Second loss facility
		Mortgage Loan Pool June 2007 IV	HL (100%)	TITP – Acquirer payouts	Dec- 22	185	36.7	14.6%	98.8%	99.6%	87.6%	10.3%	72.3%	0.3%	0.6%	0.5%	4.8%	Fully covered	34.7%	0.0%	CRISIL AAA (SO) Equivalent - Acquirer payouts; CRISIL BBB (SO)

S.no	. Originator name	Transaction Name	Asset class	Structure	Payout month	MPS	Weighted Avg Maturity (Months)	Average Yield	Pool Amortisation	CCR	3 month average MCR	TCE	Cumulative Prepayments	0+ overdues	90+ dpd	180+ dpd	Credit collateral utilization	Credit collateral as % of POS	Subordination as % of future payouts	TCR	Rating/credit opinion
																					Equivalent - Second loss facility
		Mortgage Loan Pool July 2007 - VI	HL (100%)	TITP – Acquirer payouts	Dec- 22	185	34.0	14.7%	99.0%	100.0%	99.0%	6.4%	72.6%	0.5%	0.8%	0.8%	3.6%	Fully covered	29.6%	0.0%	CRISIL AAA (SO) Equivalent - Acquirer payouts; CRISIL BBB (SO) Equivalent - Second loss facility
10	Sundaram BNP Paribas Home Finance Ltd	Santhanam Trust Series I	HL (100%)	TITP - Series A PTCs	Dec- 22	105	51.5	12.5%	87.7%	100.0%	108.5%	100.0%	51.3%	0.0%	0.5%	0.0%	0.0%	24.2%	26.8%	66.4%	CRISIL AAA (SO) - Series A PTCs

Ratings

CRISIL Ratings Limited (A subsidiary of CRISIL Limited)

Glossary

Performance indicators

Vehicle loans – Includes pools backed by commercial vehicle, passanger vehicle, construction equipment and tractor / farm equipment loan receivables

Unsecured loans - Includes pools backed by unsecured SME / MSME loan receivables and personal loan receivables

Months post securitisation (MPS): The number of months elapsed since securitisation.

Balance tenure (months): The number of months remaining for the pool to mature.

Weighted average residual maturity (WAM): The weighted average balance maturity of the instrument in months. Monthly payouts to investors are taken as weights for the purpose of calculating the average.

Pool IRR: Internal rate of return (IRR) of the pool cash flows at the time of initial rating

Average yield: The current pool yield, calculated as the internal rate of return (IRR) of the pool cash flows.

Pool amortisation: The amortised pool principal, as a percentage of pool principal at the time of securitisation.

Cumulative Collection Ratio (CCR): The ratio of total collections till date to total billings till date. These billings include initial overdues in the pool at the time of securitisation except in cases where these overdues are not subordinated. In such cases, the CCR will be understated to that extent in comparison with other pools.

3-month average monthly collection ratio (MCR): The average of the ratio of monthly collections to monthly billings for the last 3 months. These billings and collections do not include prepayments.

Total Collection Efficiency (TCE): The ratio of monthly collections to monthly billings inclusive of overdue billings. These billings and collections do not include prepayments.

Cumulative prepayments: The ratio of cumulative prepayments in a pool to the pool principal at the time of securitisation.

1+ overdues: The overdues on contracts delinquent as a percentage of pool principal at the time of securitisation.

90+ delinquencies: The unamortised principal plus the overdues on contracts delinquent for more than 90 days plus loss on sale of repossessed assets (wherever available) as a percentage of pool principal at the time of securitisation.

180+ delinquencies: The unamortised principal plus the overdues on contracts delinquent for more than 180 days plus loss on sale of repossessed assets (wherever available) as a percentage of pool principal at the time of securitisation.

Liquidity facility utilisation: The cumulative liquidity facility utilised as a percentage of stipulated liquidity facility.

Credit collateral utilisation: The cumulative credit collateral utilised as a percentage of credit collateral stipulated at the time of initial rating. In case of transactions that have witnessed reset of credit collateral, the utilisation is expressed as a percentage of credit collateral available in the transaction subsequent to reset.

Credit collateral as % of principal outstanding/future payouts: The credit collateral (refers to external credit enhancement which can be provided in the form of fixed deposit, bank guarantee or a corporate guarantee) outstanding as a percentage of pool principal outstanding/future investor payouts.

Subordination as % of principal outstanding/future payouts: In certain transactions, the initial pool cash flows are higher than the total payouts promised to the investors. This could be on account of either over-collateralisation (initial pool principal being higher than the principal payouts promised to the investors) or excess interest spread (pool yield being higher than the investor yield). The subordinated cashflows are computed as the difference between the initial pool cash flows and the total payouts promised to the investors expressed as a percentage of future investor payouts. In case of MBS transactions, subordination is expressed as a percentage of pool principal

Threshold collection ratio (TCR): The minimum cumulative collection ratio required on a pool's future cash flows, to be able to service the investor payouts on time. The lower the TCR, the lesser will be the degree of credit risk in the pool.

Threshold credit coverage (TCC): TCC represents the ratio of threshold credit loss in a pool (1-TCR) to the actual credit loss as on date, as indicated by the number of contracts/principal outstanding in respect of contracts overdue for more than 180 days (excluding charged off contracts).

Current rating/credit opinion: The current rating assigned by CRISIL Ratings to pass-through certificates (PTCs)/Securitization Notes (SNs) issued by the SPV, or the opinion provided by CRISIL on the credit profile of the acquirer payouts in transactions under the assignment of receivables programme. The ratings/credit opinions mentioned represent CRISIL Ratings' view on the transactions as on May 31, 2023.

A prefix of 'Provisional' indicates that the rating centrally factors in the strength of specific structures, and is contingent upon occurrence of certain steps or execution of certain documents by the issuer, as applicable, without which the rating would either have been different or not assigned ab initio. This is in compliance with a May 6, 2015 directive 'Standardizing the term, rating symbol, and manner of disclosure with regards to conditional/ provisional/ in-principle ratings assigned by credit rating agencies' by Securities and Exchange Board of India (SEBI) and April 27, 2021 circular 'Standardizing and Strengthening Policies on Provisional Rating by Credit Rating Agencies (CRAs) for Debt Instruments' by SEBI."

Above metrics are calculated based on monthly servicer/trustee reports for transactions, where loan level data is not available.

Abbreviations

Acronym	Description		
CE	Construction equipment		
CV	Commercial vehicle		
HCV	Heavy commercial vehicle		
LCV	Light commercial vehicle		
MHCV Medium and heavy commercial vehicle			
MPS	Months post securitization		
MUV	Multi-utility vehicle		
N.A	Not available		
PV	Passenger vehicle		
SME	Small and medium enterprise		
TW	Two wheeler		
HL	Housing loan		
LAP	Loan Against Property		
MFI	Microfinance Institution		
GL	Gold loan		
EL	Education loan		
PL	Personal loan		
-	Not applicable		

Ratings

CRISIL Ratings Limited (A subsidiary of CRISIL Limited)



DISCLAIMER

The ratings/credit opinions are not a recommendation to purchase, sell or hold the payouts/facilities in as much as the opinions do not comment on the market price of the payouts/facilities or its suitability for a particular investor. CRISIL Ratings Limited ((hereinafter referred to as "CRISIL Ratings") reserves the right to suspend, withdraw or revise the credit opinions assigned to the payouts/facilities at any time on the basis of new information, or unavailability of information or other circumstances, which CRISIL Ratings believes, may have an impact on the opinions.

The performance update presented in this publication is based on payouts made till December 2022. The ratings/credit opinions mentioned in this publication are outstanding as on May 31, 2023.

CRISIL Ratings has taken due care and caution in preparing this report. Information has been obtained by CRISIL Ratings from sources which considers reliable. However, CRISIL Ratings does not guarantee the accuracy, adequacy or completeness of any information, and is not responsible for any errors in transmission, and especially states that it has no financial liability whatsoever to the subscribers/ users/ transmitters/ distributors of this report.

No part of this report may be reproduced in any form or any means without permission of the publisher.

Contents may be used by news media with due credit to CRISIL Ratings.

All rights reserved@ CRISIL Ratings Limited. CRISIL Ratings Limited is a wholly owned subsidiary of CRISIL Limited.

Note for Media:

This rating rationale is transmitted to you for the sole purpose of dissemination through your newspaper / magazine / agency. The rating rationale may be used by you in full or in part without changing the meaning or context thereof but with due credit to CRISIL Ratings. However, CRISIL Ratings alone has the sole right of distribution (whether directly or indirectly) of its rationales for consideration or otherwise through any media including websites, portals etc.

About CRISIL Ratings Limited (A subsidiary of CRISIL Limited, an S&P Global Company)

CRISIL Ratings pioneered the concept of credit rating in India in 1987. With a tradition of independence, analytical rigour and innovation, we set the standards in the credit rating business. We rate the entire range of debt instruments, such as, bank loans, certificates of deposit, commercial paper, non-convertible / convertible / partially convertible bonds and debentures, perpetual bonds, bank hybrid capital instruments, asset-backed and mortgage-backed securities, partial guarantees and other structured debt instruments. We have rated over 33,000 large and mid-scale corporates and financial institutions. We have also instituted several innovations in India in the rating business, including rating municipal bonds, partially guaranteed instruments and infrastructure investment trusts (InvITs).

CRISIL Ratings Limited ("CRISIL Ratings") is a wholly-owned subsidiary of CRISIL Limited ("CRISIL"). CRISIL Ratings Limited is registered in India as a credit rating agency with the Securities and Exchange Board of India ("SEBI").

For more information, visit www.crisilratings.com

About CRISIL Limited

CRISIL is a global analytical company providing ratings, research, and risk and policy advisory services. We are India's leading ratings agency. We are also the foremost provider of high-end research to the world's largest banks and leading corporations.

CRISIL is majority owned by S&P Global Inc., a leading provider of transparent and independent ratings, benchmarks, analytics and data to the capital and commodity markets worldwide

For more information, visit www.crisil.com

Connect with us: TWITTER | LINKEDIN | YOUTUBE | FACEBOOK

CRISIL privacy notice

CRISIL respects your privacy. We may use your personal information, such as your name, location, contact number and email id to fulfil your request, service your account and to provide you with additional information from CRISIL. For further information on CRISIL's privacy policy please visit www.crisil.com/privacy.









Argentina | Australia | China | Hong Kong | India | Japan | Poland | Singapore | Switzerland | UAE | UK | USA CRISIL Limited: CRISIL House, Central Avenue, Hiranandani Business Park, Powai, Mumbai - 400076. India



