# **Freight**Signs

What is the goods traffic, and the free cash flow of fleet operators, telling us?

**Issue 8** | June 2022

# Freight rates ease further with full effect of excise-duty cut on fuel passed on

In June, transporters passed on the full effect of a drop in diesel prices, by lowering freight rates on several routes.

However, fleet utilisation also dropped. Utilisation in agri products, auto-carriers, FMCG/FMCD, petroleum tankers, and textiles declined at a faster rate. The remaining segments, such as market load, parcel/loose goods, mining (largely coal), and container saw, saw slower decline in utilisation.

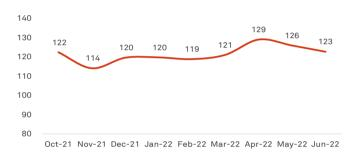
# **Freight rates**

No of combinations	0ct- 21	Dec- 21	Jan- 22	Feb- 22	Mar- 22	Apr- 22	May- 22	Jun- 22
Increase in freight rates	132	109	91	72	81	143	41	12
Decrease in freight rates	15	49	51	79	77	15	92	144
No change in freight rates	12	1	17	8	1	1	26	3
Total	159	159	159	159	159	159	159	159

Source: CRISIL Research

In June 2022, ~90% of the combinations saw a decline in freight rates over May 2022.

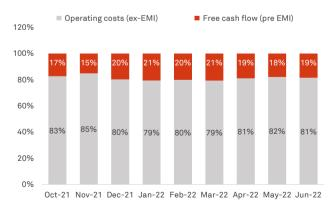
# CRISIL Pan-India Freight Index (CRISFrex)



Source: CRISIL Research

CRISFrex indicates that freight rates have dropped onmonth with free cash flow (FCF; pre-equated monthly instalment) going back to April 2022, largely due to a drop in fuel prices.

# Margins increase by 100 basis points

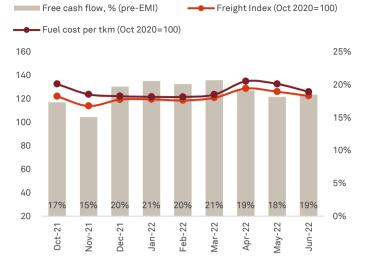


Source: CRISIL Research



# Research





### Utilisation (Indexed to Oct 2020 = 100) 140 118 118 118 118 118 116 112 120 109 109 100 80 60 40 109 108 116 115 116 116 117 116 111 20 May-22 Jun-22 Oct-21 Nov-21 -22 -22 Mar-22 -22 Dec-21 Jan--eb-Apr-

Average no. of trips per truck (Oct 2020 = 100)

Source: CRISIL Research

# Freight-rate contracts, on-month in June 2022 (Oct 2020 pan India average =100)

Commodity	Oct-20	Aug-21	Oct-21	Nov-21	Dec-21	Jan-22	Feb-22	Mar-22	Apr-22	May-22	Jun-22
Agri-products	106	119	128	119	125	125	124	125	134	130	127
Auto-carriers	83	96	102	94	100	98	99	104	107	102	100
Cement	105	128	142	130	138	137	135	136	145	145	139
Container	83	95	99	93	99	97	100	105	108	105	101
FMCG/FMCD	135	138	141	137	136	139	139	140	155	151	149
Market load	101	121	128	119	126	125	122	127	132	130	126
Mining products	88	118	132	122	130	134	133	130	146	145	144
Parcel/loose goods	116	132	139	130	133	133	132	130	143	141	137
Petroleum tankers	86	88	101	95	94	100	106	107	109	107	103
Steel	85	97	104	92	102	103	103	108	111	109	106
Textiles	84	99	111	101	110	111	109	110	119	117	112

Mining applications (largely coal) saw a flattish trajectory in freight rates over the past month

On the other hand, freight rates for agri-products, container, cement, petroleum tankers, textiles and steel saw a mid-single digit decline

Note:

The freight analysis is based on CRISIL's assessment of 159 unique application combinations across 32 routes and 11 commodity types.
Operating costs include fuel, driver, toll, maintenance, and tyre costs.

Source: CRISIL Research

# **CRISFrex and FCF signals**

Fleet utilisation for agri-products, FMCG/FMCD and textiles declined at a faster clip than other commodities on-month in June, while for cement, container and mining products (largely coal), the decline was comparatively slower than other commodities.

Freight rates also witnessed a decline for almost all the commodities, except mining (largely coal). The rates were stable for mining, while for discretionary goods such as

textiles, and bulk commodities such as cement, container, and petroleum, the decline in freight rates was more than in other commodities.

This translated into a drop in CRISFrex to 123 in June from 126 in May.

The industry's FCF improved slightly to ~19% in June from ~18% in May, largely due to a fall in diesel prices. This month saw the full effect of the Central government's duty cut.

### Utilisation in June 2022

# Methodology

CRISIL incorporates the views of 100-150 transporters to understand freight dynamics and operational aspects, such as the number of trips undertaken and key cost heads (fuel, driver, toll, tyre, and maintenance).

This exercise is conducted on a closed sample of 159 route-commodity combinations, spanning 32 routes, 11

commodity types, and five truck platforms with differing load bodies, depending on the commodity carried.

CRISIL's analysis provides an aggregated view of inputs collected to arrive at a holistic picture of the overall trucking scenario in India.

# **CRISIL Research analytical contacts**

Hemal N Thakkar Director hemal.thakkar@crisil.com Mihir S Patil Manager mihir.patil@crisil.com Vishal H Gori Senior Consultant vishal.gori@crisil.com

### About CRISIL Limited

CRISIL is a leading, agile and innovative global analytics company driven by its mission of making markets function better.

It is India's foremost provider of ratings, data, research, analytics and solutions, with a strong track record of growth, culture of innovation and global footprint.

It has delivered independent opinions, actionable insights, and efficient solutions to over 100,000 customers.

It is majority owned by S&P Global Inc, a leading provider of transparent and independent ratings, benchmarks, analytics and data to the capital and commodity markets worldwide.

### About CRISIL Research

CRISIL Research is India's largest independent integrated research house. We provide insights, opinion and analysis on the Indian economy, industry, capital markets and companies. We also conduct training programs to financial sector professionals on a wide array of technical issues. We are India's most credible provider of economy and industry research. Our industry research covers 86 sectors and is known for its rich insights and perspectives. Our analysis is supported by inputs from our large network sources, including industry experts, industry associations and trade channels. We play a key role in India's fixed income markets. We are the largest provider of valuation of fixed income securities to the mutual fund, insurance and banking industries in the country. We are also the sole provider of debt and hybrid indices to India's mutual fund and life insurance industries. We pioneered independent equity research in India, and are today the country's largest independent equity research house. Our defining trait is the ability to convert information and data into expert judgments and forecasts with complete objectivity. We leverage our deep understanding of the macro-economy and our extensive sector coverage to provide unique insights on micro-macro and cross-sectoral linkages. Our talent pool comprises economists, sector experts, company analysts and information management specialists.

### **CRISIL** Privacy

CRISIL respects your privacy. We may use your contact information, such as your name, address, and email id to fulfill your request and service your account and to provide you with additional information from CRISIL. For further information on CRISIL's privacy policy please visit www.crisil.com/ privacy.

